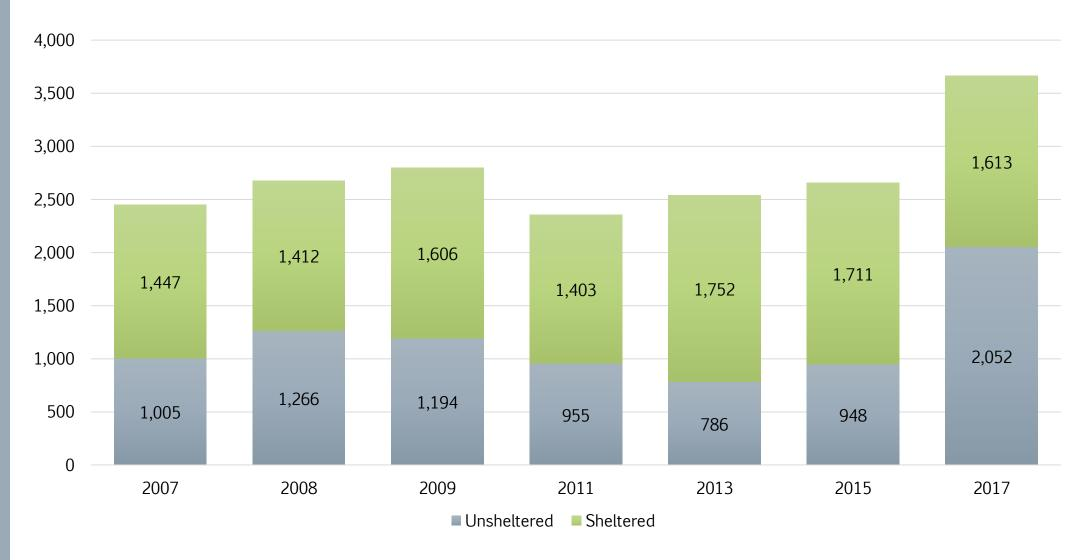


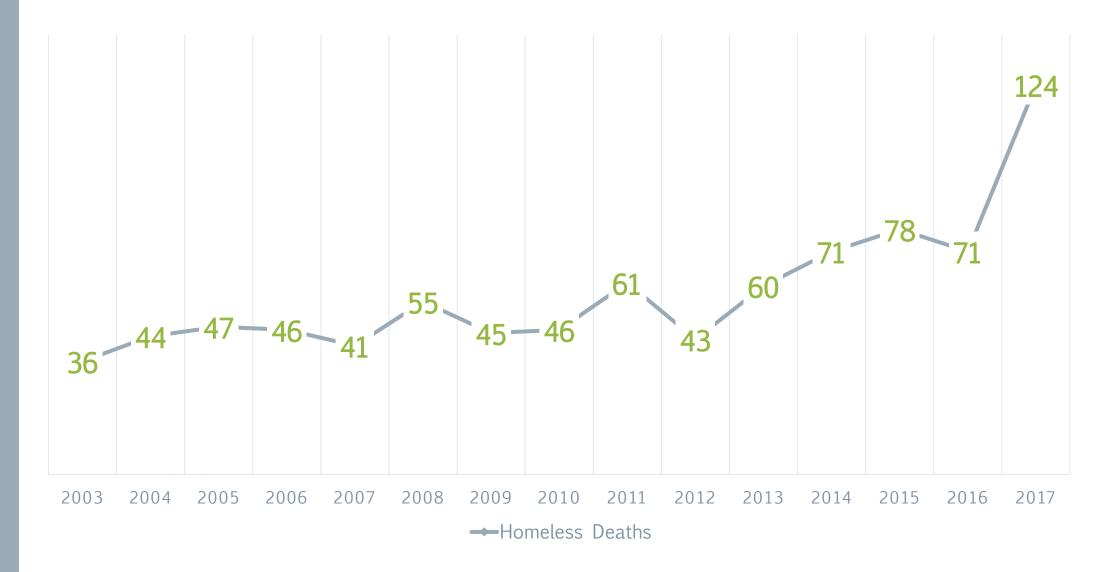
City Homeless Initiatives

District 8 Community Meeting February 23, 2019

Homeless Point-in-Time Count Sacramento County, 2007-2017



Homeless Death Report Sacramento County, 2003-2015



Homelessness in Sacramento 2018



over 5,000 reports of homeless encampments via 311

300+ pets of the homeless cared for by Front Street



4,856 responses by police IMPACT team





A City Response

Safety

 The City is committed to the safety of all residents. This includes meeting the immediate safety needs of those experiencing homelessness

Stability

• The City is committed to ensuring individuals have access to the services necessary to transition from the streets or temporary shelters into permanent housing

Success

 The City is committed to supporting to helping transition individuals into permanent housing and helping them maintain long-term housing

Safety: Crisis Response - SPD Impact Team

- > 1 lieutenant, 1 sergeant, 7 officers
- > Respond to encampments City-wide
- > Service oriented approach
- > Mental health intervention
- > Community outreach partnerships



Annually: ~ 5,000 referrals for service/housing

> 5,000 cubic yards of debris removed




Success: pathways to

HEALTH & HOME



- > Four-year pilot program for high-risk Medi-Cal beneficiaries who are frequent users of multiple care systems and have poor health outcomes.
- Provides flexible federal funding to improve health and housing outcomes and more efficiently and effectively use health care resources.
- > Pilots identify target populations, assess health and housing needs, coordinate care in real-time, and evaluate outcomes.
- Promotes deeper collaboration and coordination between service providers by requiring pilots to form partnerships and share data

Stability: Railroad Triage Shelter



- Up to 100 individuals nightly
- Focused outreach in community
- Access by outreach no walk ups!
- 24/7 staffing and security
- On-site services, focusing on housing, health, & income acquisition
- Opened December 2017
- 191 positive exits (as of 1/19)

Over 625 people have been served at the Railroad Shelter since December, 2017 Over 80% of shelter guests dually enrolled and supported by City's Pathways Program

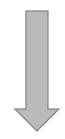
	Railroad Triage Shelter (12/2017-01/2019)	All Sacramento Shelters ¹ (FY 2017/18)
Entries from unsheltered homelessness	84%	57%
Health Conditions		
Disabling Condition	86%	64%
Mental Health Illness	60%	47%
Substance Abuse	46%	10%
Age 55 +	34%	29%
Length of time homeless		
1+ years	68%	39%
4+ years	22%	12%
Exits to permanent housing ²	26%	21%
Exist to permanent + transitional housing/shelter	37%	not available

¹ Includes the 7 months of operations of Railroad Triage Shelter that overlapped the fiscal year

² Of the 531 who have exited as of January 31, 2019

National Best Practices

emergency shelter system



housing crisis resolution system



Next Steps

- ✓ Continue work on identifying sheltering and re-housing opportunities throughout City
- ✓ Increase outreach and service capacity in Pathways program
- ✓ Continue partnerships with County and SSF
- ✓ Invest in system improvements, bring services to scale



