
# Urban Forest Resource Analysis Sacramento, CA 2018







# Urban Forest Resource Analysis Sacramento, CA 2018





Prepared for: City of Sacramento 915 I Street Sacramento, CA 95814

> Prepared by: Davey Resource Group, Inc 6005 Capistrano Ave, Suite A Atascadero, CA 93422 www.daveyresourcegroup.com

#### Acknowledgements:

While the specific reports and recommendations can be attributed to this study, the basis for its structure and written content comes from the entire series of Municipal Forest Resource Analysis reports prepared and published by the USDA Forest Service, Pacific Southwest Research Station, Center for Urban Forest Research, and credit should be given to those authors. The Municipal Forest Resource Analysis Reports are companions to the regional Tree Guides and i-Tree's Streets application developed by the USDA Forest Service, Pacific Southwest Research Station, Center for Public Urban Forest Research.

## **Table of Contents**

| Executive Summary                                      | 1  |
|--|----|
| Structure  | 1  |
| Benefits   | 1  |
| Management   | 3  |
| Introduction   | 5  |
| Public Tree Resource                                   |    |
| Population Composition                                 | 7  |
| Species Richness and Composition                       | 8  |
| Species Importance                                     |    |
| Canopy Cover   | 11 |
| Relative Age Distribution                              | 12 |
| Tree Condition   | 14 |
| Replacement Value                                      | 15 |
| Sacramento Tree Benefits                               | 17 |
| Atmospheric Carbon Dioxide Reduction                   | 18 |
| Stored Carbon Dioxide                                  | 19 |
| Air Quality Impacts                                    | 22 |
| Deposition, Interception, and Avoided Pollutants       | 23 |
| Stormwater Runoff Reductions                           |    |
| Energy Savings   |    |
| Electricity and Natural Gas Reduction                  |    |
| Aesthetic, Property Value, and Socioeconomic Benefits  | 31 |
| Annual Per Tree Benefits of Most Prevalent Species     |    |
| Net Benefits and Benefit versus Investment Ratio (BIR) |    |
| Benefits   | 35 |
| Investment   |    |
| Benefit versus Investment Ratio                        |    |
| Conclusion   | 37 |
| Appendix A: Methodology                                |    |
| Appendix B: References                                 | 41 |
| Appendix C: Tables                                     | 43 |

## **Figures**

| Figure 1: Annual Benefits of Public Trees in Sacramento                                  | 2  |
|--|----|
| Figure 2: Composition of Tree Type and Stature in Sacramento                             | 7  |
| Figure 3: Most Prevalent Species in Sacramento   | 8  |
| Figure 4: Public Tree Resource Age Distribution for Sacramento                           | 12 |
| Figure 5: Relative Age Distribution of Top 10 Prevalent Non-Palm Species (Rankings 1-5)  | 13 |
| Figure 6: Relative Age Distribution of Top 10 Prevalent Non-Palm Species (Rankings 6-10) | 13 |
| Figure 7: Top Five Species for Carbon Benefits   | 19 |
| Figure 8: Top Five Species for Air Quality Benefits                                      | 22 |
| Figure 9: Top Five Species for Stormwater Benefits                                       | 27 |
| Figure 10: Top Five Species for Energy Benefits  | 29 |
| Figure 11: Top Five Species for Aesthetic Benefits                                       | 31 |
| Figure 12: Summary of Annual per Tree Benefits for Most Prevalent Species                | 33 |
| Figure 13: Annual Benefits from Sacramento's Public Trees                                | 35 |

## **Tables**

| Table 1: Population Summary of Tree Species in Sacramento                     | 9  |
|---|----|
| Table 2: Importance Value of Sacramento's Prevalent Species                   | 11 |
| Table 3: Replacement Value for Sacramento's Most Prevalent Species            | 16 |
| Table 4: Annual Carbon Benefits from Sacramento's Most Prevalent Species      | 20 |
| Table 5: Annual Air Quality Benefits from Sacramento's Most Prevalent Species | 24 |
| Table 6: Annual Stormwater Benefits from Sacramento's Most Prevalent Species  | 26 |
| Table 7: Annual Energy Benefits for Sacramento's Most Prevalent Species       | 30 |
| Table 8: Annual Aesthetic Benefits from Sacramento's Most Prevalent Species   | 32 |
| Table 9: Summary of Annual Per-Tree Benefits of Prevalent Species             | 34 |
| Table 10: Benefits and Investments in the Public tree resource of Sacramento  | 36 |
| Table 11: Benefit Prices Used in This Analysis                                | 39 |
| Table 12: Botanical and Common Species Names                                  | 43 |
| Table 13: Importance Value for All Tree Species                               | 47 |

## **Executive Summary**

Public trees, those trees along City streets and in City parks, play a vital role in the City of Sacramento, California. They provide numerous tangible and intangible benefits to residents, visitors, and neighboring communities. The City of Sacramento recognizes that public trees are a valued resource, a vital component of the urban infrastructure, and part of the City's identity. To support the preservation and management of public trees, the City of Sacramento provided Resource Group (DRG) an inventory of city-managed trees. Data collection included species, size, condition, maintenance needs, and geographic location. DRG used this data in conjunction with i-Tree *Streets* benefit-cost modeling software (itreetools.org) to develop a detailed and quantified analysis of the existing structure, function, and value of the public tree inventory.

#### Structure

A structural analysis is the first step towards understanding the benefits provided by the public trees as well as their management needs. As of 2018, Sacramento's public tree inventory includes 87,324 trees. Considering species composition, diversity, age distribution, canopy coverage, and replacement value, DRG determined that the following information characterizes Sacramento's public tree resource:

- 194 unique species were identified in the inventory.
- The predominant species are *Platanus x acerifolia* (London planetree, 15.5%), *Pistacia chinensis* (Chinese pistache, 5.2%) and *Zelkova serrata* (Japanese zelkova, 4.4%).
- 61.1 % of all trees are 12 inches in diameter (DBH<sup>1</sup>) or less and 16.5% are greater than 24 inches (DBH).
- 74.4% of trees in Sacramento are deciduous broadleaf, followed by evergreen conifer at 12.1%. Four percent (4.3%) of the population is comprised of palms.
- Public trees provide an estimated 1,355 acres of canopy cover, approximately 2.1% of the total land area.
- Replacement of the 87,324 public trees with trees of equivalent size, species, and condition, would cost nearly \$409 million.

#### Benefits

Annually, Sacramento's public trees provide cumulative benefits to the community at an average value of \$120.06 per tree, for a total value of nearly \$10.5 million (Figure 1). These benefits include:

• Intercepting nearly 65 million gallons of stormwater, valued at \$504,732, an average of \$5.78 per tree.

<sup>&</sup>lt;sup>1</sup> DBH: Diameter at Breast Height. DBH represents the diameter of the tree when measured at 1.4 meters (4.5 feet) above ground (U.S.A. standard)

- Reducing atmospheric carbon dioxide by 6,485 tons annually, valued at \$97,275, an average of \$1.11 per tree.
- Improving air quality by removing 21.4 tons of pollutants, valued at \$992,296.50, an average of \$11.36 per tree.
- Reducing electricity (9,872 MWh) and natural gas (22,503 therms) use through shading and climate effects for a benefit of \$1.2 million, an average of \$13.15 per tree.
- Increasing property values by \$7.7 million, an average of \$88.65 per tree.

When the annual investment of \$8.2 million for the management of public trees is considered, the annual net benefit (benefits minus investment) to the community is nearly \$2.3 million. In other words, for every \$1 invested in public trees the community receives \$1.28 in benefits.

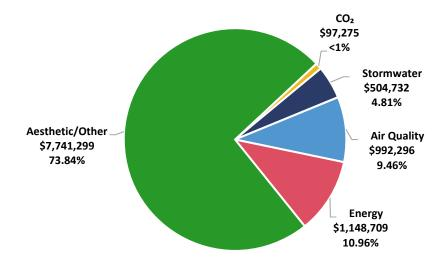


Figure 1: Annual Benefits of Public Trees in Sacramento



Trees contribute to increased property values by \$7.7 million, an average of \$88.65 per tree.

#### Management

Sacramento's public tree inventory is a dynamic resource that requires continued investment to maintain and realize its full benefit potential. Trees are one of the few community assets that have the potential to increase in value with time and proper management.

Appropriate and timely tree care can substantially increase lifespan. When trees live longer, they provide greater benefits. As individual trees mature and aging trees are replaced, the overall value of the community forest and the amount of benefits provided grow as well. However, this vital living resource is vulnerable to a host of stressors and requires ecologically sound and sustainable management to ensure a continued flow of benefits for future generations.

Overall, the public tree inventory in Sacramento is a relatively young with 61.1% of the population less than 12 inches DBH. With proactive management, planning, and new and replacement tree planting, the benefits from this resource will continue to increase as young trees mature.

Based on this resource analysis, Davey Resource Group recommends that the City continue to implement the following best practices:

- Provide structural pruning for young trees and a regular pruning cycle for all trees.
- Protect existing trees and manage risk with regular inspection to identify and mitigate structural and age-related defects to manage risk and reduce the likelihood of tree and branch failure.
- Increase species diversity in new and replacement tree plantings to reduce reliance on *Platanus x acerifolia* (London planetree).
- Continue to maintain and update the inventory database, including tracking tree growth and condition during regular pruning cycles.

With adequate protection and planning, the value of the public tree resource in Sacramento will continue to increase over time. Proactive management and a tree replacement plan are critical to ensuring that residents continue to receive a high return on their investment. Along with new tree installations and replacement plantings, funding for tree maintenance and inspection is vital to preserving benefits, prolonging tree life, and managing risk. Existing mature trees should be maintained and protected whenever possible since the greatest benefits accrue from the continued growth and longevity of the existing canopy. Public trees support the quality of life for residents and neighboring communities.



Platanus x acerifolia (London planetree) is Sacramento's most predominant tree species.

## Introduction

Sacramento, the state capital of California, is in the northern part of the Sacramento Valley at the junction of the American and Sacramento Rivers. The first people to call the region home were the Plains Miwok tribe of Native Americans. In 1808, the Spanish explorer Gabriel Moraga arrived and named the Sacramento Valley and the Sacramento River. Then, in August 1839, John Sutter arrived with a Mexican land grant of 50,000 acres. In 1847, Sutter planted 2,000 fruit trees which started the agriculture industry in the Sacramento Valley (Timeline, 2004). When gold was discovered in 1848, the population of the area rose dramatically. In 1849, citizens adopted a city charter and Sutter formally planned the City of Sacramento, which was recognized by the state legislature in 1850. As such, Sacramento is the oldest city in California. In 1854, the State Legislature officially moved to Sacramento and the City was named the permanent state capital at the Constitutional Convention of 1879.

In 2002, TIME magazine dubbed Sacramento the "most diverse city". Today, with an estimated population of 493,025, the community continues to embrace diversity and boasts an expanding art scene with numerous cultural celebrations and vibrant art.

In 2017, according to the Trust for Public Land, Sacramento ranked 21st among the 100 largest US cities based on park acreage and the number of people served. With nearly 5,000 acres of parkland, an extensive trail system, and mild winters, Sacramento provides year-round opportunities for outdoor activities, including hiking, biking, and water activities.

The most notable characteristic of Sacramento are its trees. Recently Sacramento was identified as the greenest city in the United States with an estimated 23.6% canopy cover, according to TreePedia, a project conducted by MIT's Senseable City Lab, which utilized Green View Index (GVI) calculated by Google Street View (GSV) panoramas to estimate tree canopy cover from the perception of Street View<sup>2</sup> (2017).

Sacramento has a reputation as a "City of Trees" and is recognized by the Arbor Day Foundation as a Sterling Tree City USA. Increasingly, Sacramento has had to contend with how to protect and preserve trees in the wake of urban development. Individual trees and a healthy urban forest play an important role in the quality of life for citizens of Sacramento. Research has demonstrated that healthy urban trees can improve the local environment and lessen the impact resulting from urbanization and industry (CUFR). Urban trees slow and reduce stormwater runoff, helping to protect waterways from excess pollutants and particulates. Trees improve air quality by manufacturing oxygen and absorbing carbon dioxide (CO<sub>2</sub>), as well as filtering and reducing airborne particulate matter such as smoke and dust. Urban trees reduce energy consumption up to 30% by shading structures from solar energy and reducing the overall rise in temperature

<sup>&</sup>lt;sup>2</sup> Treepedia does not map parks, because GSV does not cover park areas, while it does include streets.

created through urban heat island effects. Critical habitat for wildlife and promote a connection to the natural world is also provided by the urban forest.

In addition to these direct improvements, healthy urban trees increase the overall attractiveness of a community and have been proven to increase the value of local real estate by 7 to 10%, as well as promoting shopping, retail sales, and tourism (Wolf, 2007). Trees support a more livable community, fostering psychological health and providing residents with a greater sense of place (Ulrich, 1986; Kaplan, 1989).

The tree inventory data was analyzed with i-Tree's *Streets*, a STRATUM Analysis Tool (*Streets* v5.1.5; i-Tree v6.1.19), to develop a resource analysis and report of the existing condition of this public tree resource. This report, unique to Sacramento, quantifies the value of the public tree resource with regard to actual benefits derived from the tree resource. In addition, the report provides baseline values that can be used to develop and update a public tree resource management plan. Management plans help communities determine where to focus available resources and set benchmarks for measuring progress.

This analysis describes the structure, function, and value of Sacramento's public tree resource. With this information, managers and citizens can make informed decisions about tree management strategies. This report provides the following information:

- A description of the current structure of Sacramento's public tree resource and an established benchmark for future management decisions.
- The economic value of the benefits from the public tree resource, illustrating the relevance and relationship of trees to local quality of life issues such as air quality, environmental health, economic development, and psychological health.
- Data that may be used by resource managers in the pursuit of alternative funding sources and collaborative relationships with utility purveyors, non-governmental organizations, air quality districts, federal and state agencies, legislative initiatives, or local assessment fees.
- Benchmark data for developing a long-term public tree resource management plan.



Individual trees and a healthy urban forest play an important role in the quality of life for citizens of Sacramento.

## **Public Tree Resource**

A tree resource is more thoroughly understood through examination of composition and species richness of diversity (Figure 2). Consideration of canopy cover, age distribution, condition, and performance, provide a foundation for planning and management strategies. Inferences based on this data can help managers understand the importance of individual tree species to the overall forest as it exists today and provide a basis to project the future potential of the resource.

#### **Population Composition**

Broadleaf species dominate Sacramento's public tree resource, composing 83.6% of the total inventory. Broadleaf trees typically have larger canopies than coniferous trees of the same size. Since many of the measurable benefits derived from trees are directly related to leaf surface area, broadleaf trees generally provide the greatest level of benefits to a community. Larger-statured broadleaf tree species provide greater benefits than smaller-statured trees, independent of diameter. The broadleaf deciduous species is composed of three size categories; 41.7% large-stature, 23.8% medium-stature, and 8.9% small-stature trees. Coniferous evergreens comprise 12.0% of the population, with 8.8% large-stature and 3.2% medium-stature. Broadleaf evergreen trees comprise 9.3% of the population, with 3.5% large-stature, 3.1% medium-stature, and 2.6% small-stature trees. There are 983 (1.1%) large palms, 56 (<1%) medium palms, 2,737 (3.1%) small palms, composing 4.3% of the population.

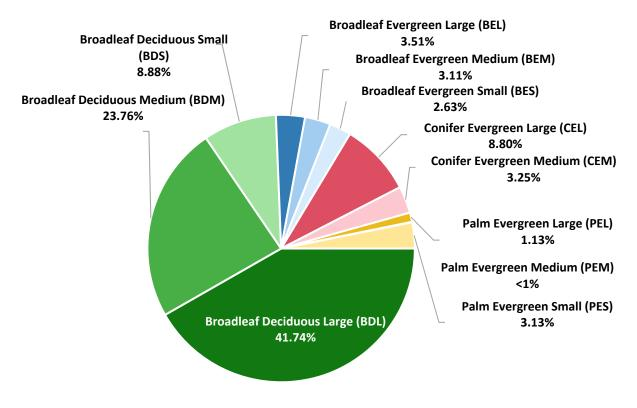


Figure 2: Composition of Tree Type and Stature in Sacramento

### **Species Richness and Composition.**

The public tree resource includes a mix of 194 unique species (Appendix C), significantly more than that of the mean of 53 species reported by McPherson and Rowntree (1989) in their nationwide survey of street tree populations in 22 U. S. cities.

The top three prevalent species represent more than 25.2% of the overall population. These are *Platanus x acerifolia* (London planetree, 15.5%), *Pistacia chinensis* (Chinese pistache, 5.2%), and *Zelkova serrrata* (Japanese zelkova, 4.4%), In general, no single species should represent greater than 10% of the total population and no single genus more than 20% (Clark et al, 1997). *Platanus x acerifolia* exceeds this widely-accepted rule. Figure 3 shows the most prevalent species representing more than 1% of the overall tree population, while all other species (29.4%) amounts to 165 species.

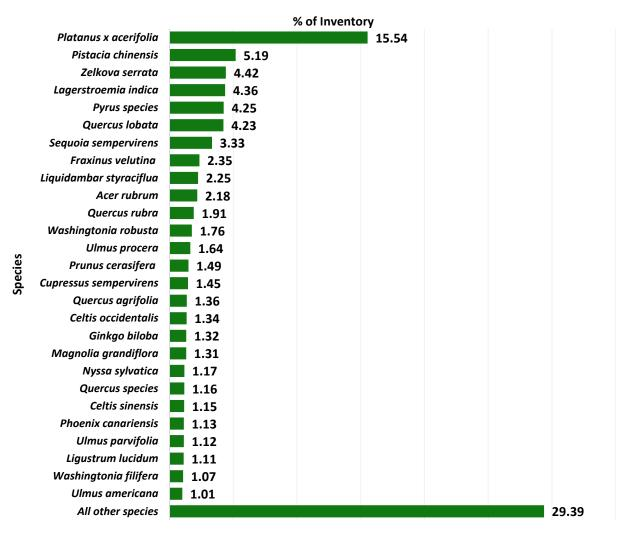


Figure 3: Most Prevalent Species in Sacramento

Maintaining diversity in a public tree resource is important. Dominance of any single species or genus can have detrimental consequences in the event of storms, drought, disease, pests, or other stressors that can severely affect a public tree resource and the flow of benefits and costs over time. Catastrophic pathogens, such as Dutch elm disease (*Ophiostoma ulmi*), Emerald Ash Borer

(*Agrilus planipennis*), Asian Longhorned Beetle (*Anoplophora glabripennis*), and Sudden Oak Death (*Phytophthora ramorum*) are some examples of unexpected, devastating, and costly pests and pathogens that highlight the importance of diversity and the balanced distribution of species and genera.

|                                  | Table | 1: Popula  |             | mary of T<br>ameter (DE |            | ies in Saci  | ramento |        |         |              |
|----------------------------------|-------|------------|-------------|-------------------------|------------|--------------|---------|--------|---------|--------------|
| Species                          | 0-3   | 3-6        | 6-12        | 12-18                   | 18-24      | 24-36        | 36-48   | > 48   | Total   | %<br>of Pop. |
|                                  |       |            | Broadleaf I | Deciduous               | Larae (BD  | L)           |         |        |         |              |
| Platanus x acerifolia            | 1,174 | 1,636      | 2,217       | 2,005                   | 2,570      | 3,365        | 563     | 44     | 13,574  | 15.5%        |
| Quercus lobata                   | 972   | 733        | 868         | 592                     | 227        | ,<br>197     | 70      | 37     | 3,696   | 4.2%         |
| Fraxinus velutina                | 49    | 23         | 99          | 327                     | 705        | 806          | 40      | 3      | 2,052   | 2.3%         |
| Liquidambar styraciflua          | 100   | 129        | 472         | 739                     | 374        | 141          | 6       | 0      | 1,961   | 2.2%         |
| Quercus rubra                    | 740   | 254        | 424         | 153                     | 48         | 40           | 7       | 0      | 1,666   | 1.9%         |
| Ulmus procera                    | 0     | 0          | 0           | 13                      | 43         | 423          | 709     | 240    | 1,428   | 1.6%         |
| Celtis occidentalis              | 671   | 234        | 138         | 88                      | 38         | 5            | 0       | 0      | 1,174   | 1.3%         |
| Quercus spp                      | 500   | 148        | 204         | 87                      | 28         | 38           | 8       | 3      | 1,016   | 1.2%         |
| Celtis sinensis                  | 265   | 327        | 146         | 96                      | 80         | 66           | 19      | 5      | 1,004   | 1.1%         |
| Ulmus parvifolia                 | 124   | 109        | 122         | 159                     | 257        | 202          | 8       | 1      | 982     | 1.1%         |
| Ulmus americana                  | 0     | 0          | 0           | 43                      | 135        | 552          | 132     | 16     | 878     | 1.0%         |
| All Other BDL                    | 2,291 | 1,088      | 1,326       | 940                     | 552        | 592          | 182     | 44     | 7,015   | 8.0%         |
| Total                            | 6,886 | 4,681      | 6,016       | 5,242                   | 5,057      | 6,427        | 1,744   | 393    | 36,446  | 41.7%        |
|                                  | 0,000 | -          | adleaf Dec  |                         |            |              | 1,744   | 333    | 30,440  | 41.770       |
| Pistacia chinensis               | 1,539 | 879        | 1,235       | 698                     | 161        | 22           | 0       | 0      | 4,534   | 5.2%         |
| Zelkova serrata                  | 1,022 | 285        | 1,255       | 388                     | 811        | 1,122        | 77      | 2      | 3,862   | 4.4%         |
|                                  | 890   | 1,108      | 1,183       | 464                     | 68         | 1,122        | 1       | 0      | 3,714   | 4.4%         |
| Pyrus spp<br>Acer rubrum         | 1,481 | 272        | 1,185       | 404                     | 4          | 3            | 1       | 0      | 1,904   | 2.2%         |
|                                  | 621   | 133        | 233         | 10                      | 29         | 13           | 3       | 0      | 1,904   | 1.3%         |
| Ginkgo biloba                    | 792   |            |             |                         |            |              |         |        |         |              |
| Nyssa sylvatica<br>All Other BDM |       | 145<br>668 | 75<br>902   | 7<br>747                | 3<br>478   | 0<br>423     | 0<br>32 | 0<br>5 | 1,022   | 1.2%         |
|                                  | 1,304 |            |             |                         |            |              |         |        | 4,559   | 5.2%         |
| Total                            | 7,649 | 3,490      | 3,908       | 2,439                   | 1,554      | 1,583        | 114     | 7      | 20,744  | 23.8%        |
|                                  |       |            | roadleaf D  |                         |            | -            |         | -      |         |              |
| Lagerstroemia indica             | 2,729 | 842        | 216         | 20                      | 3          | 0            | 0       | 0      | 3,810   | 4.4%         |
| All Other BDS                    | 2,311 | 771        | 620         | 156                     | 37         | 39           | 9       | 1      | 3,944   | 4.5%         |
| Total                            | 5,040 | 1,613      | 836         | 176                     | 40         | 39           | 9       | 1      | 7,754   | 8.9%         |
|                                  |       |            | roadleaf E  | -                       |            | )            |         |        |         |              |
| Quercus agrifolia                | 440   | 210        | 161         | 91                      | 85         | 153          | 43      | 2      | 1,185   | 1.4%         |
| All Other BEL                    | 424   | 213        | 214         | 207                     | 226        | 376          | 154     | 66     | 1,880   | 2.2%         |
| Total                            | 864   | 423        | 375         | 298                     | 311        | 529          | 197     | 68     | 3,065   | 3.5%         |
|                                  |       | Bro        | oadleaf Eve | ergreen Me              | edium (BEI | м)           |         |        |         |              |
| Magnolia grandiflora             | 258   | 157        | 256         | 259                     | 137        | 72           | 5       | 2      | 1,146   | 1.3%         |
| All Other BEM                    | 297   | 339        | 295         | 242                     | 176        | 173          | 32      | 13     | 1,567   | 1.8%         |
| Total                            | 555   | 496        | 551         | 501                     | 313        | 245          | 37      | 15     | 2,713   | 3.1%         |
|                                  |       |            | Broadleaf E |                         |            | )            |         |        |         |              |
| Ligustrum lucidum                | 551   | 245        | 126         | 36                      | 8          | 6            | 0       | 0      | 972     | 1.1%         |
| All Other BES                    | 502   | 350        | 365         | 84                      | 18         | 6            | 0       | 0      | 1,325   | 1.5%         |
| Total                            | 1,053 | 595        | 491         | 120                     | 26         | 12           | 0       | 0      | 2,297   | 2.6%         |
|                                  |       |            | Conifer Ev  |                         |            |              |         |        |         |              |
| Sequoia sempervirens             | 297   | 384        | 560         | 408                     | 449        | 555          | 180     | 79     | 2,912   | 3.3%         |
| Cupressus sempervirens           | 286   | 507        | 383         | 65                      | 18         | 8            | 0       | 0      | 1,267   | 1.5%         |
| Pinus spp                        | 179   | 170        | 156         | 117                     | 91         | 88           | 24      | 10     | 835     | 1.0%         |
| All Other CEL                    | 517   | 275        | 400         | 471                     | 455        | 430          | 102     | 23     | 2,673   | 3.1%         |
| Total                            | 1,279 | 1,336      | 1,499       | 1,061                   | 1,013      | 430<br>1,081 | 306     | 112    | 7,687   | 8.8%         |
|                                  | 1,279 |            |             |                         |            |              | - 300   | - 112  | 7,087   | 0.0%         |
| D                                |       |            | onifer Ever | -                       |            | -            |         | 2      | 4 2 2 2 | 4.50/        |
| Prunus cerasifera                | 417   | 499        | 320         | 63                      | 3          | 0            | 0       | 0      | 1,302   | 1.5%         |
| All Other CEM                    | 724   | 328        | 203         | 130                     | 86         | 60           | 8       | 1      | 1,540   | 1.8%         |

|                       |        |        | Dic        | ameter (DE | BH) Class |        |       |      |            |              |
|-----------------------|--------|--------|------------|------------|-----------|--------|-------|------|------------|--------------|
| Species               | 0-3    | 3-6    | 6-12       | 12-18      | 18-24     | 24-36  | 36-48 | > 48 | Total      | %<br>of Pop. |
| Total                 | 1,141  | 827    | 523        | 193        | 89        | 60     | 8     | 1    | 2,842      | 3.3%         |
|                       |        |        | Palm Eve   | rgreen Lar | ge (PEL)  |        |       |      |            |              |
| Phoenix canariensis   | 23     | 26     | 22         | 33         | 160       | 691    | 24    | 4    | 983        | 1.1%         |
| Total                 | 23     | 26     | 22         | 33         | 160       | 691    | 24    | 4    | <i>983</i> | 1.1%         |
|                       |        |        | Palm Everg | reen Medi  | um (PEM)  |        |       |      |            |              |
| Trachycarpus fortunei | 5      | 22     | 29         | 0          | 0         | 0      | 0     | 0    | 56         | 0.1%         |
| Total                 | 5      | 22     | 29         | 0          | 0         | 0      | 0     | 0    | 56         | 0.1%         |
|                       |        |        | Palm Eve   | rgreen Sm  | all (PES) |        |       |      |            |              |
| Washingtonia robusta  | 187    | 175    | 334        | 634        | 186       | 19     | 0     | 0    | 1,535      | 1.8%         |
| Washingtonia filifera | 23     | 48     | 69         | 55         | 101       | 584    | 55    | 0    | 935        | 1.1%         |
| All Other PES         | 165    | 56     | 38         | 7          | 0         | 1      | 0     | 0    | 267        | 0.3%         |
| Total                 | 375    | 279    | 441        | 696        | 287       | 604    | 55    | 0    | 2,737      | 3.1%         |
| Grand Total           | 24,870 | 13,788 | 14,691     | 10,759     | 8,850     | 11,271 | 2,494 | 601  | 87,324     | 100%         |

#### **Species Importance**

To quantify the significance of any one species in Sacramento's public tree resource, an importance value (IV) is derived for each of the most prevalent species. Importance values are particularly meaningful to public tree resource managers because they indicate a reliance on the functional capacity of a species. **i-Tree** *Streets* calculates importance value based on the mean of three values: percentage of total population, percentage of total leaf area, and percentage of total canopy cover. Importance value goes beyond tree numbers alone to suggest reliance on specific species based on the benefits they provide. The importance value can range from zero (which implies no reliance) to 100 (suggesting total reliance). A complete table, with importance values for all species, is included in Appendix C.

To reiterate, research strongly suggests that no single species should dominate the composition of a public tree resource. Because importance value goes beyond population numbers alone, it can help managers to better comprehend the resulting loss of benefits from a catastrophic loss of any one species. When importance values are comparatively equal among the 10 to 15 most prevalent species, the risk of significant reductions to benefits is reduced. Of course, suitability of the dominant species is another important consideration. Planting short-lived or poorly adapted species can result in short rotations and increased long-term management costs.

Table 2 lists the importance values of the most prevalent species. These 27 species represent 70.6% of the overall population, 78.7% of the total leaf area, and 77.6% of the total canopy cover for a combined importance value of 75.6. Of these, Sacramento relies most on *Platanus x acerifolia* (IV = 20.7). This species dominates the inventory, providing significant benefits and a sense of place. They are key to sustaining the benefits provided by the public tree resource, as well as preserving the essence of Sacramento for years to come. However, because this species is overrepresented in the inventory their prevalence should be reduced through future plantings.

Some species are more significant contributors to the urban forest than population numbers would suggest. For example, *Ulmus procera* (English elm) represents just 1.6% of the population, but 6.9% of canopy cover and 13.6% of leaf surface area. This large-stature species is represented entirely of established trees (>12" DBH). The high IV indicates that this species has the greatest functional capacity to provide benefits compared to their representation in the inventory.

For some species, low importance values are primarily a function of tree type. Immature or smallstature species frequently have lower importance values than their representation in the inventory might suggest. This is largely due to relatively small leaf area and canopy coverage. For example, *Lagerstroemia indica* (crapemyrtle) represents 4.4% of the population, but the importance value is 1.67 and the crowns only contribute to <1% of the total leaf area and <1% of the canopy.

| Species                 | Number<br>of<br>Trees | %<br>of<br>Total<br>Trees | Leaf Area<br>(ft²) | %<br>of<br>Total<br>Leaf<br>Area | Canopy Cover<br>(ft²) | %<br>of<br>Total<br>Canopy<br>Cover | Importance<br>Value |
|-------------------------|-----------------------|---------------------------|--------------------|----------------------------------|-----------------------|-------------------------------------|---------------------|
| Platanus x acerifolia   | 13,574                | 15.54                     | 48,887,051         | 19.78                            | 15,759,151            | 26.69                               | 20.67               |
| Pistacia chinensis      | 4,534                 | 5.19                      | 6,687,978          | 2.71                             | 2,231,630             | 3.78                                | 3.89                |
| Zelkova serrata         | 3,862                 | 4.42                      | 30,982,488         | 12.53                            | 5,481,803             | 9.29                                | 8.75                |
| Lagerstroemia indica    | 3,810                 | 4.36                      | 593,904            | 0.24                             | 232,652               | 0.39                                | 1.67                |
| Pyrus species           | 3,714                 | 4.25                      | 3,458,027          | 1.40                             | 1,198,868             | 2.03                                | 2.56                |
| Quercus lobata          | 3,696                 | 4.23                      | 6,754,366          | 2.73                             | 1,775,252             | 3.01                                | 3.32                |
| Sequoia sempervirens    | 2,912                 | 3.33                      | 8,674,381          | 3.51                             | 2,409,903             | 4.08                                | 3.64                |
| Fraxinus velutina       | 2,052                 | 2.35                      | 8,794,875          | 3.56                             | 2,704,469             | 4.58                                | 3.50                |
| Liquidambar styraciflua | 1,961                 | 2.25                      | 7,200,300          | 2.91                             | 1,183,207             | 2.00                                | 2.39                |
| Acer rubrum             | 1,904                 | 2.18                      | 689,209            | 0.28                             | 219,007               | 0.37                                | 0.94                |
| Quercus rubra           | 1,666                 | 1.91                      | 1,488,208          | 0.60                             | 446,005               | 0.76                                | 1.09                |
| Washingtonia robusta    | 1,535                 | 1.76                      | 248,264            | 0.10                             | 124,668               | 0.21                                | 0.69                |
| Ulmus procera           | 1,428                 | 1.64                      | 33,821,717         | 13.68                            | 4,089,201             | 6.93                                | 7.41                |
| Prunus cerasifera       | 1,302                 | 1.49                      | 541,698            | 0.22                             | 123,376               | 0.21                                | 0.64                |
| Cupressus sempervirens  | 1,267                 | 1.45                      | 1,072,887          | 0.43                             | 253,346               | 0.43                                | 0.77                |
| Quercus agrifolia       | 1,185                 | 1.36                      | 3,112,977          | 1.26                             | 684,353               | 1.16                                | 1.26                |
| Celtis occidentalis     | 1,174                 | 1.34                      | 1,074,515          | 0.43                             | 273,499               | 0.46                                | 0.75                |
| Ginkgo biloba           | 1,149                 | 1.32                      | 972,003            | 0.39                             | 218,011               | 0.37                                | 0.69                |
| Magnolia grandiflora    | 1,146                 | 1.31                      | 1,453,479          | 0.59                             | 441,999               | 0.75                                | 0.88                |
| Nyssa sylvatica         | 1,022                 | 1.17                      | 317,647            | 0.13                             | 77,189                | 0.13                                | 0.48                |
| Quercus species         | 1,016                 | 1.16                      | 1,104,006          | 0.45                             | 292,181               | 0.49                                | 0.70                |
| Celtis sinensis         | 1,004                 | 1.15                      | 2,431,229          | 0.98                             | 622,662               | 1.05                                | 1.06                |
| Phoenix canariensis     | 983                   | 1.13                      | 1,080,024          | 0.44                             | 1,028,218             | 1.74                                | 1.10                |
| Ulmus parvifolia        | 982                   | 1.12                      | 6,524,910          | 2.64                             | 1,364,090             | 2.31                                | 2.02                |
| Ligustrum lucidum       | 972                   | 1.11                      | 505,371            | 0.20                             | 157,320               | 0.27                                | 0.53                |
| Washingtonia filifera   | 935                   | 1.07                      | 312,646            | 0.13                             | 152,631               | 0.26                                | 0.49                |
| Ulmus americana         | 878                   | 1.01                      | 15,827,795         | 6.40                             | 2,248,993             | 3.81                                | 3.74                |
| All other species       | 25,661                | 29.39                     | 52,601,839         | 21.28                            | 13,245,037            | 22.43                               | 24.37               |
| Total                   | 87,324                | 100%                      | 247,213,795        | 100%                             | 59,038,719            | 100%                                | 100.00              |

#### Table 2: Importance Value of Sacramento's Prevalent Species

#### **Canopy Cover**

The amount and distribution of leaf surface area is the driving force behind the ability of the urban forest to produce benefits for the community (Clark et al, 1997). In other words, as canopy cover increases, so do the benefits afforded by leaf area. The City of Sacramento covers 99.7 square miles (63,784 acres), i-Tree estimates that Sacramento's public trees are providing 2.1 square miles (1,355 acres) of canopy cover, which accounts for 2.1% of total land area.

### **Relative Age Distribution**

Age distribution can be approximated by considering the DBH range of the overall inventory and of individual species. Trees with smaller diameters tend to be younger. It is important to note that palms do not increase in DBH over time, so they are not considered in this analysis. In palms, height more accurately correlates to age.

The distribution of individual tree ages within a tree population influences present and future costs as well as the flow of benefits. An ideally-aged population allows managers to allocate annual maintenance costs uniformly over many years and assures continuity in overall tree canopy coverage and associated benefits. A desirable distribution has a high proportion of young trees to offset establishment and age-related mortality as the percentage of older trees declines over time (Richards, 1982/83). This ideal, albeit uneven, distribution suggests a large fraction of trees (~40%) should be young, with a DBH less than eight (8) inches, while only 10% should be in the large diameter classes (>24 inches DBH).

The age distribution of Sacramento's public tree resource (excluding palms) reveals that 62.3% of trees are 12 inches or less DBH and 15.5% of trees are larger than 24 inches DBH (Figure 4).

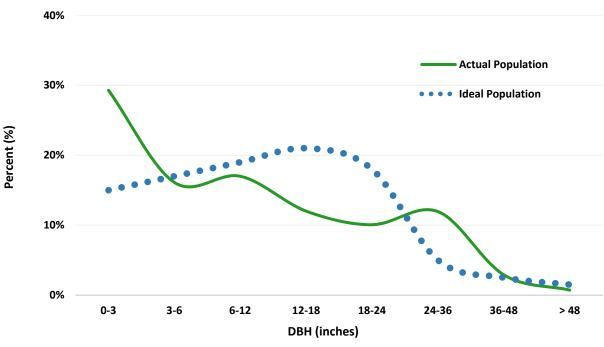


Figure 4: Public Tree Resource Age Distribution for Sacramento

Relative age distribution can also be evaluated for each individual species. The 10 most prevalent species are compared against the ideal DBH distribution in Figures 5-6. The age distribution of prevalent species can help resource managers to understand and foresee maintenance activities and budgetary needs. In addition to informing managers of the economics of prevalent species, managers can use the age distribution to determine trends in plantings and adopt strategies for species selection in the years to come.

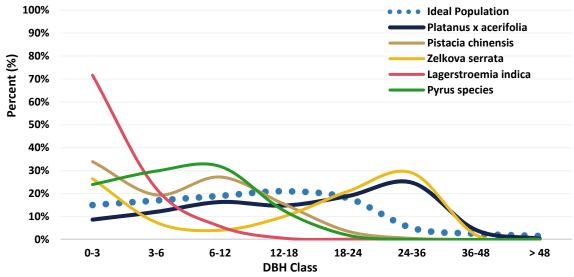


Figure 5: Relative Age Distribution of Top 10 Prevalent Non-Palm Species (Rankings 1-5)

Of Sacramento's top 10 most prevalent public tree species (Figures 5 and 6), all have significant representation in small stature, or young establishing trees (6 to 12-inch DBH). *Fraxinus velutina* (Modesto ash) is the exception to this trend, with 79.2% of the species comprised of trees larger than 18 inches.

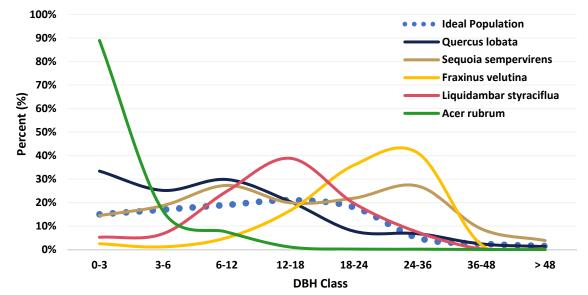


Figure 6: Relative Age Distribution of Top 10 Prevalent Non-Palm Species (Rankings 6-10)

### **Tree Condition**

Tree condition is an indication of how well trees are managed and how well they are performing in a site-specific environment (e.g., street, median, parking lot, etc.). Condition ratings can help managers anticipate maintenance and funding needs. In addition, tree condition is an important factor for the calculation of public tree resource benefits.

Sacramento's public tree inventory does not include current information about the condition of each tree. For the purposes of this analysis, a default condition rating of good was applied to all trees in the inventory. A condition rating of good assumes that a tree has no major structural problems, no significant mechanical damage, and may have only minor aesthetic, insect, disease, or structural problems, and is in good health. While the condition rating is likely quite variable between individual street trees, this default rating was determined to be representative of the overall population.



*Tree condition is an indication of how well trees are managed and how well they are performing in a sitespecific environment (e.g., street, median, parking lot, etc.).* 

#### **Replacement Value**

The current replacement value of the urban forest in Sacramento is nearly \$409 million (Table 3). The replacement value accounts for the historical investment in trees over their lifetime. The replacement value is also a way of describing the value of a tree population (and/or average value per tree) at a given time. The replacement value reflects current population numbers, stature, placement, and condition. There are several methods available for obtaining a fair and reasonable perception of a tree's value (CTLA, 1992; Watson, 2002). The cost approach, trunk formula method used in this analysis assumes the value of a tree is equal to the cost of replacing the tree in its current state (Cullen, 2002).

More than 34.5% of the overall replacement value is attributable to *Platanus x acerifolia* and *Pistacia chinensis*, for a total of nearly \$141 million. These species represent 20.3% of the total tree population. *Platanus x acerifolia* has the greatest value, at nearly \$88 million an average of \$6,479.96 per tree. (Table 5). The average per tree replacement value is \$4,684. The replacement value for Sacramento's public tree resource reflects the vital importance of these assets to the community. With proper care and maintenance, the value will continue to increase over time. It is important to recognize that replacement values are separate and distinct from the value of annual benefits produced by this public tree resource and in some instances the replacement value of a tree may be greater than or less than the benefits that that tree may provide.



The current replacement value of the urban forest in Sacramento is nearly \$409 million and with proper care and maintenance, the value will continue to increase over time.

| Species                 | 0-3       | 3-6         | 6-12         | 12-18        | 18-24        | 24-36   | 36-48        | > 48         | Total         | % of<br>Total |
|-------------------------|-----------|-------------|--------------|--------------|--------------|---|--------------|--------------|---------------|---------------|
| Platanus x acerifolia   | 193,087   | 709,689     | 2,965,462    | 6,966,517    | 17,191,564   | 45,485,777  | 13,215,240   | 1,231,594    | 87,958,929    | 21.51         |
| Ulmus procera           | 0         | 0           | 0            | 75,451       | 483,638      | 9,650,639   | 28,137,539   | 11,362,217   | 49,709,484    | 12.15         |
| Zelkova serrata         | 193,998   | 183,539     | 337,120      | 2,251,930    | 9,121,642    | 25,598,150  | 3,055,840    | 94,685       | 40,836,904    | 9.98          |
| Quercus lobata          | 180,069   | 562,517     | 2,376,291    | 4,382,862    | 3,269,303    | 5,767,081   | 3,567,650    | 2,249,981    | 22,355,753    | 5.47          |
| Ulmus americana         | 0         | 0           | 0            | 244,448      | 1,488,627    | 12,530,743  | 5,238,583    | 757,481      | 20,259,882    | 4.95          |
| Sequoia sempervirens    | 46,640    | 141,153     | 606,501      | 1,146,386    | 2,415,117    | 6,005,657   | 3,384,170    | 1,770,742    | 15,516,365    | 3.79          |
| Pistacia chinensis      | 281,085   | 673,459     | 3,381,013    | 5,161,099    | 2,306,049    | 644,039   | 0            | 0            | 12,446,745    | 3.04          |
| Liquidambar styraciflua | 18,765    | 66,916      | 759,573      | 3,103,343    | 3,026,627    | 2,306,052   | 170,436      | 0            | 9,451,712     | 2.31          |
| Ulmus parvifolia        | 23,607    | 69,629      | 265,346      | 917,706      | 2,890,582    | 4,608,580   | 317,490      | 47,343       | 9,140,282     | 2.23          |
| Eucalyptus globulus     | 190       | 11,669      | 56,549       | 98,667       | 484,961      | 3,173,934   | 3,214,585    | 2,088,643    | 9,129,199     | 2.23          |
| Quercus suber           | 4,542     | 33,079      | 211,122      | 629,296      | 1,785,875    | 4,244,806   | 1,274,161    | 243,241      | 8,426,121     | 2.06          |
| Cinnamomum camphora     | 17,705    | 70,196      | 282,746      | 853,180      | 1,405,925    | 3,148,436   | 1,230,273    | 426,083      | 7,434,543     | 1.82          |
| Pyrus species           | 168,528   | 712,416     | 2,569,152    | 2,687,908    | 764,823      | 0   | 39,686       | 0            | 6,942,513     | 1.70          |
| Fraxinus velutina       | 9,123     | 6,151       | 56,618       | 419,350      | 1,667,132    | 3,779,676   | 327,000      | 29,171       | 6,294,222     | 1.54          |
| Quercus agrifolia       | 66,787    | 104,162     | 266,072      | 401,761      | 726,307      | 2,634,781   | 1,295,190    | 71,859       | 5,566,919     | 1.36          |
| Platanus racemosa       | 23,267    | 61,824      | 345,820      | 412,080      | 607,360      | 1,733,921   | 992,156      | 94,685       | 4,271,112     | 1.04          |
| All other species       | 3,352,021 | 4,153,161   | 11,177,003   | 14,877,847   | 15,217,373   | 29,931,215  | 11,096,509   | 3,451,921    | 93,257,050    | 22.80         |
| Citywide Total \$       | 4,579,413 | \$7,559,557 | \$25,656,390 | \$44,629,832 | \$64,852,905 | \$4,579,413 \$7,559,557 \$25,656,390 \$44,629,832 \$64,852,905 \$161,243,488 \$76,556,507 \$23,919,645 \$408,997,738 100% | \$76,556,507 | \$23,919,645 | \$408,997,738 | 100%          |

Table 3: Replacement Value for Sacramento's Most Prevalent Species

### **Sacramento Tree Benefits**

Public trees are important to Sacramento. They help lessen energy use, reduce global carbon dioxide (CO<sub>2</sub>), improve air quality, and mitigate stormwater runoff. Additionally, trees provide a wealth of well-documented psychological, social, and economic benefits related primarily to their aesthetic effects. Environmentally, trees make good sense, providing quantifiable benefits to the community; however, the question remains, are the collective benefits worth the cost of management? In other words, are these trees a worthwhile investment for the community? To answer this question, the benefits must be quantified in financial terms.

The i-Tree *Streets* analysis model allows benefits to be quantified based on regional reference cities and local attributes, such as median home values and local energy prices. This analysis provides a snapshot of the annual benefits (along with the value of those benefits) produced by Sacramento's tree population. While the annual benefits produced by these trees can be substantial, it is important to recognize that the greatest benefits are derived from the benefit stream that results over time, from a mature population where trees are well managed, healthy, and long-lived.

This analysis used current inventory data for Sacramento's trees and i-Tree's *Streets* software to assess and quantify the beneficial functions of this resource and to place a dollar value on the annual environmental benefits these trees provide. The benefits calculated by i-Tree *Streets* are estimations based on the best available and current scientific research with an accepted degree of uncertainty. The data returned from i-Tree *Streets* can provide a platform from which informed management decisions can be made (Maco and McPherson, 2003). A discussion on the methods used to calculate and assign a monetary value to these benefits is included in Appendix A.



*Trees help lessen energy use, reduce global carbon dioxide (CO<sub>2</sub>), improve air quality, and mitigate stormwater runoff.* 

#### **Atmospheric Carbon Dioxide Reduction**

As environmental awareness continues to increase, governments are paying particular attention to global warming and the effects of greenhouse gas (GHG) emissions. As energy from the sun (sunlight) strikes the Earth's surface it is reflected back into space as infrared radiation (heat). Greenhouse gases absorb some of this infrared radiation and trap heat in the atmosphere, modifying the temperature of the Earth's surface. Many chemical compounds in the Earth's atmosphere act as GHGs, including methane (CH<sub>4</sub>), nitrous oxide (N<sub>2</sub>O), carbon dioxide (CO<sub>2</sub>), water vapor, and human-made gases and aerosols. As GHGs increase, the amount of energy radiated back into space is reduced, and more heat is trapped in the atmosphere. An increase in the average temperature of the Earth may result in changes in weather, sea levels, and land-use patterns, commonly referred to as "climate change." In the last 150 years, since large-scale industrialization began, the levels of some GHGs, including CO<sub>2</sub>, have increased by 25 percent (U.S. Energy Information Administration).

The Center for Urban Forest Research (CUFR) recently led the development of Urban Forest Project Reporting Protocol. The protocol, which incorporates methods of the Kyoto Protocol and Voluntary Carbon Standard (VCS), establishes methods for calculating reductions, provides guidance for accounting and reporting, and guides urban forest managers in developing tree planting and stewardship projects that could be registered for GHG reduction credits (offsets). The protocol can be applied to urban tree planting projects within school districts, communities, and utility service areas anywhere in the United States.

While the public tree resource in Sacramento may or may not qualify for carbon-offset credits or be traded in the open market, the City's trees are nonetheless providing a significant reduction in atmospheric carbon dioxide (CO<sub>2</sub>) for a positive environmental and financial benefit to the community.

Urban trees reduce atmospheric CO<sub>2</sub> in two ways:

- Directly, through growth and the sequestration of CO<sub>2</sub> in wood, foliar biomass, and soil.
- Indirectly, by lowering the demand for heating and air conditioning, thereby reducing the emissions associated with electric power generation and natural gas consumption.

### **Stored Carbon Dioxide**

To date, Sacramento trees in the public tree resource have stored 105,584.3 tons of carbon  $(CO_2)$  in woody and foliar biomass valued at \$1.6 million.

Annually, all public trees directly sequester an additional 3,117.2 tons of CO<sub>2</sub>, valued at \$46,747. Accounting for estimated CO<sub>2</sub> emissions from tree decomposition (1,205.2 tons) tree related maintenance activity (-65.2 tons), and avoided CO<sub>2</sub> (4,638.2 tons), Sacramento's public trees provide an annual net reduction in atmospheric CO<sub>2</sub> of 6,485.0 tons, valued at \$97,275, with an average value of \$1.11 per tree (Table 6).

Among prevalent species, *Ulmus americana* (American elm, \$2.88 /tree), *Sequoia sempervirens* (coast redwood, \$2.19/tree) and *Ulmus parvifolia* (Chinese elm, \$2.08 /tree) provide the greatest annual per-tree benefits to carbon sequestration (Figure 8). Due to their prevalence, *Platanus x acerifolia* (London planetree) provides the greatest carbon benefits by population, valued at \$18,794, accounting for 19.3% of the total benefit.

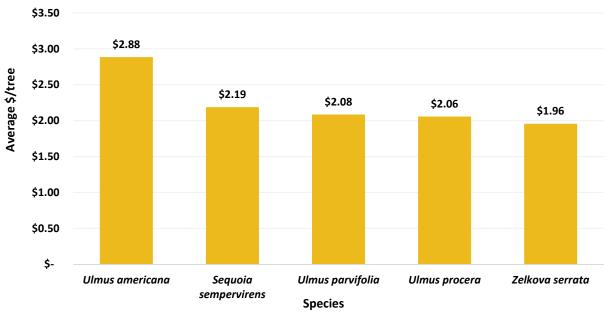


Figure 7: Top Five Species for Carbon Benefits

| Species                 | Sequestered<br>(Ib) | Sequestered<br>(\$) | Decomposition<br>Release | Maintenance<br>Release | Total Release<br>(\$) | Avoided<br>(lb) | Avoided<br>(\$) | Net Total<br>(lb) |
|-------------------------|---------------------|---------------------|--------------------------|------------------------|-----------------------|-----------------|-----------------|-------------------|
|                         |                     | -                   | (lb)                     | (Ib)                   | -                     |                 | -               |                   |
| Platanus x acerifolia   | 748,449             | 5,613               | -599,640                 | -30,434                | -4,726                | 2,387,508       | 17,906          | 2,505,883         |
| Pistacia chinensis      | 128,400             | 963.00              | -26,727                  | -4,146                 | -231.55               | 385,393         | 2,890.45        | 482,919           |
| Zelkova serrata         | 385,495             | 2,891               | -192,091                 | -8,326                 | -1,503                | 821,784         | 6,163           | 1,006,862         |
| Lagerstroemia indica    | 10,001              | 75.01               | -1,458                   | -1,322                 | -20.85                | 30,900          | 231.75          | 38,120            |
| Pyrus species           | 124,434             | 933.26              | -18,305                  | -3,301                 | -162.04               | 211,275         | 1,585           | 314,104           |
| Quercus lobata          | 546,966             | 4,102               | -145,586                 | -4,775                 | -1,128                | 302,028         | 2,265           | 698,633           |
| Sequoia sempervirens    | 573,008             | 4,298               | -116,902                 | -6,569                 | -926.03               | 399,568         | 2,997           | 849,105           |
| Fraxinus velutina       | 203,046             | 1,523               | -117,575                 | -6,063                 | -927.28               | 425,206         | 3,189           | 504,615           |
| Liquidambar styraciflua | 249,879             | 1,874               | -48,250                  | -3,692                 | -389.57               | 239,336         | 1,795           | 437,273           |
| Acer rubrum             | 37,852              | 283.89              | -1,993                   | -657.35                | -19.88                | 39,624          | 297.18          | 74,826            |
| Quercus rubra           | 175,167             | 1,314               | -28,591                  | -1,413                 | -225.03               | 77,021          | 577.66          | 222,184           |
| Washingtonia robusta    | 45,681              | 342.60              | -11,796                  | -2,166                 | -104.71               | 23,551          | 176.63          | 55,270            |
| Ulmus procera           | 79,001              | 592.51              | -194,779                 | -7,068                 | -1,514                | 514,554         | 3,859           | 391,708           |
| Prunus cerasifera       | 65,123              | 488.43              | -2,087                   | -878.68                | -22.25                | 25,268          | 189.51          | 87,425            |
| Cupressus sempervirens  | 45,599              | 341.99              | -3,398                   | -1,008                 | -33.04                | 45,704          | 342.78          | 86,897            |
| Quercus agrifolia       | 169,577             | 1,272               | -70,504                  | -1,650                 | -541.15               | 111,772         | 838.29          | 209,196           |
| Celtis occidentalis     | 43,387              | 325.40              | -4,972                   | -724.04                | -42.72                | 43,635          | 327.27          | 81,327            |
| Ginkgo biloba           | 59,629              | 447.22              | -6,552.66                | -835.00                | -55.41                | 40,233          | 301.75          | 92,475            |
| Magnolia grandiflora    | 34,571              | 259.28              | -16,733                  | -1,632                 | -137.73               | 79,264          | 594.48          | 95,471            |
| Nyssa sylvatica         | 13,850              | 103.88              | -694.67                  | -348.86                | -7.83                 | 13,088          | 98.16           | 25,895            |
| Quercus species         | 100,899             | 756.74              | -22,449                  | -878.29                | -174.95               | 49,517          | 371.38          | 127,090           |
| Celtis sinensis         | 58,982              | 442.37              | -18,316                  | -1,198                 | -146.36               | 92,133          | 691.00          | 131,601           |
| Phoenix canariensis     | 8,125               | 60.94               | -7,338.35                | -1,824                 | -68.72                | 159,601         | 1,197           | 158,564           |
| Ulmus parvifolia        | 105,574             | 791.81              | -41,205                  | -2,080                 | -324.64               | 210,659         | 1,580           | 272,948           |
| Ligustrum lucidum       | 17,783              | 133.37              | -1,786.35                | -511.29                | -17.23                | 25,540          | 191.55          | 41,025            |
| Washingtonia filifera   | 23,813              | 178.60              | -11,201                  | -182.33                | -85.38                | 20,911          | 156.83          | 33,340            |
| Ulmus americana         | 118,025             | 885.19              | -95,215                  | -3,420                 | -739.76               | 318,246         | 2,387           | 337,636           |
| All other species       | 2,062,004           | 15,465              | -604,209                 | -33,227                | -4,781                | 2,183,056       | 16,373          | 3,607,623         |
| Citywide Total          | 6,234,320           | \$46,757            | -2,410,356               | -130,326               | -\$19,055             | 9,276,376       | \$69,573        | 12,970,015        |

Table 4: Annual Carbon Benefits from Sacramento's Most Prevalent Species

|          | %             | %        |         |
|----------|---------------|----------|---------|
| Total    | of Total Tree | of Total | Avg.    |
| (\$)     | Numbers       | \$       | \$/tree |
| 18,794   | 15.54         | 19.32    | 1.38    |
| 3,622    | 5.19          | 3.72     | 0.80    |
| 7,551    | 4.42          | 7.76     | 1.96    |
| 285.90   | 4.36          | 0.29     | 0.08    |
| 2,356    | 4.25          | 2.42     | 0.63    |
| 5,240    | 4.23          | 5.39     | 1.42    |
| 6,368    | 3.33          | 6.55     | 2.19    |
| 3,785    | 2.35          | 3.89     | 1.84    |
| 3,280    | 2.25          | 3.37     | 1.67    |
| 561.19   | 2.18          | 0.58     | 0.29    |
| 1,666    | 1.91          | 1.71     | 1.00    |
| 414.53   | 1.76          | 0.43     | 0.27    |
| 2,938    | 1.64          | 3.02     | 2.06    |
| 655.69   | 1.49          | 0.67     | 0.50    |
| 651.73   | 1.45          | 0.67     | 0.51    |
| 1,569    | 1.36          | 1.61     | 1.32    |
| 609.95   | 1.34          | 0.63     | 0.52    |
| 693.56   | 1.32          | 0.71     | 0.60    |
| 716.03   | 1.31          | 0.74     | 0.62    |
| 194.21   | 1.17          | 0.20     | 0.19    |
| 953.17   | 1.16          | 0.98     | 0.94    |
| 987.01   | 1.15          | 1.01     | 0.98    |
| 1,189    | 1.13          | 1.22     | 1.21    |
| 2,047    | 1.12          | 2.10     | 2.08    |
| 307.69   | 1.11          | 0.32     | 0.32    |
| 250.05   | 1.07          | 0.26     | 0.27    |
| 2,532    | 1.01          | 2.60     | 2.88    |
| 27,057   | 29.39         | 27.82    | 3.79    |
| \$97,275 | 100%          | 100%     | \$1.11  |

### **Air Quality Impacts**

Urban trees improve air quality in five fundamental ways:

- Absorption of gaseous pollutants such as ozone (O<sub>3</sub>), sulfur dioxide (SO<sub>2</sub>), and nitrogen dioxide (NO<sub>2</sub>) through leaf surfaces
- Interception of particulate matter (PM<sub>10</sub>), such as dust, ash, dirt, pollen, and smoke
- Increase of oxygen levels through photosynthesis
- Transpiration of water and shade provision, resulting in lower local air temperatures, thereby reducing ozone  $(O_3)$  levels

PM<sub>10</sub> is particulate matter in the air that measures less than 10 micrometers, smaller than the width of a single human hair. These small particles or liquid droplets include smoke, soot, dust, and secondary reactions from gaseous pollutants. PM<sub>10</sub> pollution is detrimental to health.

Ozone (O<sub>3</sub>) is another air pollutant that is harmful to human health. Ozone forms when nitrogen oxide from fuel combustion and volatile organic gases from evaporated petroleum products react in the presence of sunshine. In the absence of cooling effects provided by trees, higher temperatures contribute to ozone (O<sub>3</sub>) formation. Additionally, short-term increases in ozone concentrations are statistically associated with increased tree mortality for 95 large US cities (Bell et al., 2004). However, it should be noted that while trees do a great deal to absorb air pollutants (especially ozone and particulate matter); they also negatively contribute to ozone formation. i-Tree *Streets* analysis accounts for these BVOC emissions in the air quality cumulative benefit.

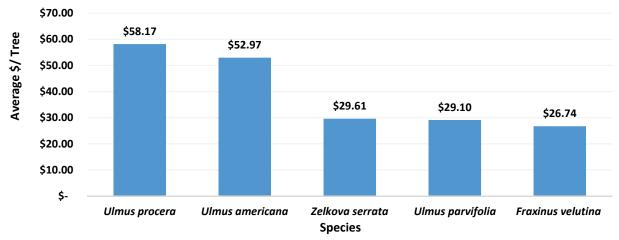


Figure 8: Top Five Species for Air Quality Benefits


### **Deposition, Interception, and Avoided Pollutants**

Each year, 99,189 pounds of nitrogen dioxide (NO<sub>2</sub>), sulfur dioxide (SO<sub>2</sub>), small particulate matter (PM<sub>10</sub>), and ozone (O<sub>3</sub>) are intercepted or absorbed by Sacramento trees, for a value of \$992,296.50 (Table 5). As a population, *Platanus x acerifolia* is the greatest contributor to pollutant deposition and interception, accounting for 26.0% of these benefits, possibly a result of *Platanus x acerifolia* representing 15.5% of the overall tree population

Energy savings provided by trees have the additional indirect benefit of reducing air pollutant emissions (NO<sub>2</sub>, PM<sub>10</sub>, SO<sub>2</sub>, and VOCs) that result from energy production. Altogether 18,541 pounds of pollutants, valued at \$180,286.64, are avoided annually through the shading effects of trees.

More than 74,955 pounds of BVOCs are emitted annually from Sacramento's public trees, reducing annual benefits to air quality by -\$351,541. Of prevalent species, the heaviest emitters by population are *Platanus x acerifolia* and *Liquidambar styraciflua* (American sweetgum) which together emit 48.6% of all BVOCs.

The cumulative value of air pollutants removed by public trees in Sacramento is \$992,296.50 an average of \$11.36 per tree. *Ulmus* procera (English elm, \$58.17/tree) and *Ulmus americana* (American elm, \$52.97/tree) currently produce the greatest per tree cumulative air quality benefits (Figure 8).



Sacramento trees intercept and absorb 99,189 pounds of nitrogen dioxide (NO<sub>2</sub>), sulfur dioxide (SO<sub>2</sub>), small particulate matter (PM<sub>10</sub>), and ozone (O<sub>3</sub>) annually, for a value of \$992,296.50.

| Species                    | Deposition<br>O₃<br>(lb) | Deposition<br>NO2<br>(lb) | Deposition<br>PM <sub>10</sub><br>(Ib) | Deposition<br>SO <sub>2</sub><br>(lb) | Total<br>Deposition<br>(\$) | Avoided<br>NO <sub>2</sub><br>(lb) | Avoided<br>PM <sub>10</sub><br>(Ib) | Avoided<br>VOC<br>(lb) | Avoided<br>SO2<br>(lb) | Total<br>Avoided<br>(\$) | BVOC<br>Emissions<br>(lb) | BVOC<br>Emissions<br>(\$) | <i>Total</i><br>(lb) | Total<br>(\$)   | % of Total<br>Tree<br>Numbers | Avg.<br>\$/tree |
|----------------------------|--------------------------|---------------------------|--|---------------------------------------|-----------------------------|------------------------------------|-------------------------------------|------------------------|------------------------|--------------------------|---------------------------|---------------------------|----------------------|-----------------|-------------------------------|-----------------|
| Platanus x acerifolia      | 14,034                   | 3,583                     | 8,127                                  | 0.00                                  | 301,799                     | 2,917                              | 544.55                              | 144.42                 | 1,287                  | 47,898                   | -25,668                   | -<br>120,382              | 4,969                | 229,315         | 15.54                         | 16.89           |
| Pistacia chinensis         | 2,045                    | 492.27                    | 1,023                                  | 0.00                                  | 42,075                      | 438.06                             | 85.95                               | 21.56                  | 209.27                 | 7,291                    | -2,366                    | -11,096                   | 1,949                | 38,270          | 5.19                          | 8.44            |
| Zelkova serrata            | 4,838                    | 1,155                     | 2,377                                  | 0.00                                  | 99,026                      | 920.38                             | 181.23                              | 45.29                  | 442.14                 | 15,334                   | 0.00                      | 0.00                      | 9,960                | 114,360         | 4.42                          | 29.61           |
| Lagerstroemia indica       | 193.41                   | 45.70                     | 93.51                                  | 0.00                                  | 3,938                       | 36.89                              | 6.94                                | 1.82                   | 16.48                  | 606.95                   | 0.00                      | 0.00                      | 394.76               | 4,545           | 4.36                          | 1.19            |
| Pyrus species              | 1,108                    | 284.34                    | 647.88                                 | 0.00                                  | 23,910                      | 264.10                             | 48.92                               | 13.09                  | 115.05                 | 4,328                    | 0.00                      | 0.00                      | 2,482                | 28,237          | 4.25                          | 7.60            |
| Quercus lobata             | 1,803                    | 514.13                    | 1,284                                  | 0.00                                  | 41,710                      | 340.55                             | 67.10                               | 16.76                  | 163.77                 | 5,675                    | -7,751                    | -36,353                   | -3,563               | 11,032          | 4.23                          | 2.98            |
| Sequoia sempervirens       | 2,447                    | 697.93                    | 1,742                                  | 0.00                                  | 56,622                      | 483.80                             | 91.19                               | 23.93                  | 216.80                 | 7,965                    | -1,170                    | -5 <i>,</i> 488           | 4,533                | 59 <i>,</i> 099 | 3.33                          | 20.29           |
| Fraxinus velutina          | 2,331                    | 525.67                    | 1,029                                  | 0.00                                  | 46,227                      | 527.05                             | 97.70                               | 26.11                  | 229.91                 | 8,638                    | 0.00                      | 0.00                      | 4,767                | 54,865          | 2.35                          | 26.74           |
| Liquidambar<br>styraciflua | 1,044                    | 249.37                    | 513.15                                 | 0.00                                  | 21,374                      | 272.22                             | 53.72                               | 13.39                  | 131.23                 | 4,538                    | -10,731                   | -50,329                   | -8,454               | -24,417         | 2.25                          | -12.45          |
| Acer rubrum                | 193.29                   | 46.16                     | 94.98                                  | 0.00                                  | 3,956                       | 43.39                              | 8.75                                | 2.13                   | 21.63                  | 727.68                   | -59.74                    | -280.19                   | 350.57               | 4,404           | 2.18                          | 2.31            |
| Quercus rubra              | 452.91                   | 129.17                    | 322.46                                 | 0.00                                  | 10,479                      | 85.85                              | 17.04                               | 4.22                   | 41.76                  | 1,434                    | -1,708                    | -8,010                    | -654.42              | 3,903           | 1.91                          | 2.34            |
| Washingtonia robusta       | 126.60                   | 36.10                     | 90.13                                  | 0.00                                  | 2,929                       | 29.97                              | 5.51                                | 1.49                   | 12.91                  | 490.22                   | -124.27                   | -582.81                   | 178.45               | 2,837           | 1.76                          | 1.85            |
| Ulmus procera              | 3,609                    | 861.82                    | 1,773                                  | 0.00                                  | 73,869                      | 549.19                             | 110.19                              | 26.96                  | 271.68                 | 9,198                    | 0.00                      | 0.00                      | 7,202                | 83,067          | 1.64                          | 58.17           |
| Prunus cerasifera          | 125.29                   | 35.73                     | 89.20                                  | 0.00                                  | 2,899                       | 25.94                              | 5.47                                | 1.27                   | 13.85                  | 440.72                   | -27.40                    | -128.51                   | 269.34               | 3,211           | 1.49                          | 2.47            |
| Cupressus<br>sempervirens  | 257.27                   | 73.37                     | 183.17                                 | 0.00                                  | 5,952                       | 50.02                              | 10.05                               | 2.45                   | 24.82                  | 838.14                   | -144.73                   | -678.76                   | 456.42               | 6,112           | 1.45                          | 4.82            |
| Quercus agrifolia          | 694.94                   | 198.20                    | 494.79                                 | 0.00                                  | 16,079                      | 127.74                             | 24.93                               | 6.29                   | 60.51                  | 2,123                    | -3,572                    | -16,755                   | -1,965               | 1,448           | 1.36                          | 1.22            |
| Celtis occidentalis        | 250.62                   | 60.33                     | 125.34                                 | 0.00                                  | 5,156                       | 50.73                              | 9.78                                | 2.50                   | 23.58                  | 840.32                   | 0.00                      | 0.00                      | 522.88               | 5,997           | 1.34                          | 5.11            |
| Ginkgo biloba              | 192.41                   | 45.95                     | 94.55                                  | 0.00                                  | 3,938                       | 50.17                              | 9.33                                | 2.49                   | 21.98                  | 822.92                   | -167.82                   | -787.10                   | 249.05               | 3,974           | 1.32                          | 3.46            |
| Magnolia grandiflora       | 448.84                   | 128.01                    | 319.57                                 | 0.00                                  | 10,385                      | 98.52                              | 18.32                               | 4.88                   | 43.18                  | 1,616                    | -924.62                   | -4,336                    | 136.69               | 7,664           | 1.31                          | 6.69            |
| Nyssa sylvatica            | 71.36                    | 18.31                     | 41.71                                  | 0.00                                  | 1,539                       | 16.39                              | 3.03                                | 0.81                   | 7.13                   | 268.52                   | 0.00                      | 0.00                      | 158.76               | 1,808           | 1.17                          | 1.77            |
| Quercus species            | 296.70                   | 84.62                     | 211.25                                 | 0.00                                  | 6,865                       | 55.67                              | 10.99                               | 2.74                   | 26.83                  | 928.02                   | -1,267                    | -5,942                    | -578.15              | 1,851           | 1.16                          | 1.82            |
| Celtis sinensis            | 570.57                   | 137.35                    | 285.35                                 | 0.00                                  | 11,740                      | 107.63                             | 20.63                               | 5.31                   | 49.56                  | 1,780                    | 0.00                      | 0.00                      | 1,176                | 13,519          | 1.15                          | 13.47           |
| Phoenix canariensis        | 1,044                    | 297.78                    | 743.40                                 | 0.00                                  | 24,158                      | 197.71                             | 36.63                               | 9.80                   | 86.17                  | 3,240                    | -1,522                    | -7,140                    | 893.27               | 20,259          | 1.13                          | 20.61           |
| Ulmus parvifolia           | 1,204                    | 287.49                    | 591.60                                 | 0.00                                  | 24,642                      | 236.22                             | 46.53                               | 11.62                  | 113.55                 | 3,936                    | 0.00                      | 0.00                      | 2,491                | 28,578          | 1.12                          | 29.10           |
| Ligustrum lucidum          | 159.76                   | 45.56                     | 113.74                                 | 0.00                                  | 3,696                       | 30.47                              | 5.79                                | 1.51                   | 13.83                  | 502.73                   | 0.00                      | 0.00                      | 370.66               | 4,199           | 1.11                          | 4.32            |
| Washingtonia filifera      | 154.99                   | 44.20                     | 110.35                                 | 0.00                                  | 3,586                       | 28.14                              | 4.99                                | 1.40                   | 11.40                  | 455.82                   | -156.49                   | -733.95                   | 198.99               | 3,308           | 1.07                          | 3.54            |
| Ulmus americana            | 1,985                    | 473.99                    | 975.38                                 | 0.00                                  | 40,627                      | 352.80                             | 69.71                               | 17.35                  | 170.39                 | 5,884                    | 0.00                      | 0.00                      | 4,044                | 46,510          | 1.01                          | 52.97           |
| All other species          | 12,576                   | 3,293                     | 7,588                                  | 0.00                                  | 274,372                     | 2,569                              | 492.53                              | 126.80                 | 1,183                  | 42,488                   | -17,595                   | -82,519                   | 10,234               | 234,341         | 29.39                         | 9.13            |
| Citywide Total             | 54,258                   | 13,845                    | 31,086                                 | 0.00                                  | \$1,163,550                 | 10,906                             | 2,088                               | 538.38                 | 5,009                  | \$180,287                | -74,955                   | -\$351,541                | 42,774               | \$992,296       | 100%                          | \$11.36         |

 Table 5: Annual Air Quality Benefits from Sacramento's Most Prevalent Species

#### **Stormwater Runoff Reductions**

Rainfall interception by trees reduces the amount of stormwater that enters collection and treatment facilities during large storm events. Trees intercept rainfall in their canopy, acting as mini-reservoirs, controlling runoff at the source. Healthy urban trees reduce the amount of runoff and pollutant loading in receiving waters in three primary ways:

- Leaves and branch surfaces intercept and store rainfall, thereby reducing runoff volumes and delaying the onset of peak flows.
- Root growth and decomposition increase the capacity and rate of soil infiltration by rainfall and reduce overland flow.
- Tree canopies reduce soil erosion and surface flows by diminishing the impact of raindrops on bare soil.

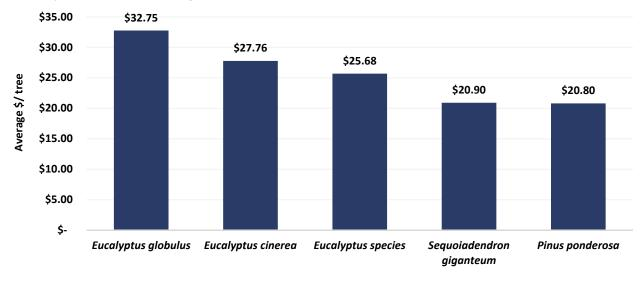
Trees in Sacramento intercept more than 64.7 million gallons of stormwater annually for an average of over 741 gallons per tree (Table 6). The total value of this benefit to the community is \$504,732, an average of \$5.78 per tree.

| Species                 | Total Rainfall<br>Interception<br>(Gal) | Total<br>(\$) | % of Total<br>Tree<br>Numbers | %<br>of Total<br>\$ | Avg.<br>\$/tree |
|-------------------------|---|---------------|-------------------------------|---------------------|-----------------|
| Platanus x acerifolia   | 15,381,137                              | 119,973       | 15.54                         | 23.77               | 8.84            |
| Pistacia chinensis      | 1,610,945                               | 12,565        | 5.19                          | 2.49                | 2.77            |
| Zelkova serrata         | 4,371,203                               | 34,095        | 4.42                          | 6.76                | 8.83            |
| Lagerstroemia indica    | 162,025                                 | 1,264         | 4.36                          | 0.25                | 0.33            |
| Pyrus species           | 1,128,395                               | 8,801         | 4.25                          | 1.74                | 2.37            |
| Quercus lobata          | 3,272,523                               | 25,526        | 4.23                          | 5.06                | 6.91            |
| Sequoia sempervirens    | 4,502,837                               | 35,122        | 3.33                          | 6.96                | 12.06           |
| Fraxinus velutina       | 2,032,851                               | 15,856        | 2.35                          | 3.14                | 7.73            |
| Liquidambar styraciflua | 985,311                                 | 7,685         | 2.25                          | 1.52                | 3.92            |
| Acer rubrum             | 160,050                                 | 1,248         | 2.18                          | 0.25                | 0.66            |
| Quercus rubra           | 756,737                                 | 5,903         | 1.91                          | 1.17                | 3.54            |
| Washingtonia robusta    | 311,977                                 | 2,433         | 1.76                          | 0.48                | 1.59            |
| Ulmus procera           | 3,448,735                               | 26,900        | 1.64                          | 5.33                | 18.84           |
| Prunus cerasifera       | 254,740                                 | 1,987         | 1.49                          | 0.39                | 1.53            |
| Cupressus sempervirens  | 517,744                                 | 4,038         | 1.45                          | 0.80                | 3.19            |
| Quercus agrifolia       | 1,412,777                               | 11,020        | 1.36                          | 2.18                | 9.30            |
| Celtis occidentalis     | 215,160                                 | 1,678         | 1.34                          | 0.33                | 1.43            |
| Ginkgo biloba           | 167,111                                 | 1,303         | 1.32                          | 0.26                | 1.13            |
| Magnolia grandiflora    | 765,940                                 | 5,974         | 1.31                          | 1.18                | 5.21            |
| Nyssa sylvatica         | 78,417                                  | 611.65        | 1.17                          | 0.12                | 0.60            |
| Quercus species         | 533,251                                 | 4,159         | 1.16                          | 0.82                | 4.09            |
| Celtis sinensis         | 499,012                                 | 3,892         | 1.15                          | 0.77                | 3.88            |
| Phoenix canariensis     | 901,015                                 | 7,028         | 1.13                          | 1.39                | 7.15            |
| Ulmus parvifolia        | 1,052,479                               | 8,209         | 1.12                          | 1.63                | 8.36            |
| Ligustrum lucidum       | 268,598                                 | 2,095         | 1.11                          | 0.42                | 2.16            |
| Washingtonia filifera   | 265,684                                 | 2,072         | 1.07                          | 0.41                | 2.22            |
| Ulmus americana         | 1,865,302                               | 14,549        | 1.01                          | 2.88                | 16.57           |
| All other species       | 17,787,236                              | 138,740       | 29.39                         | 27.49               | 5.41            |
| Citywide total          | 64,709,193                              | \$504,732     | 100%                          | 100%                | \$5.78          |

#### Table 6: Annual Stormwater Benefits from Sacramento's Most Prevalent Species

Among the most prevalent species, *Ulmus procera* currently provides the greatest per tree benefit of \$18.84 per tree (Figure 9). The population of *Platanus x acerifolia* provides the largest portion of stormwater benefit at 23.8%, which aligns with the fact that they 15.5% of all trees, and this significant portion of the population. Combined with the age distribution and stature of these trees, this explains the larger benefit that they provide by comparison to other species.

As trees grow, the benefits that they provide tend to grow as well. Admittedly, some species incur more benefits than others will, and a component of that reality is biology. Some trees have characteristics that hinder their ability to be strong contributors to stormwater runoff reduction, possibly due to a tree having smaller leaves and thinner canopies.



Species



#### Figure 9: Top Five Species for Stormwater Benefits

*Trees in Sacramento intercept more than 64.7 million gallons of stormwater annually for an average of over 741 gallons per tree.* 

#### **Energy Savings**

Trees modify climate and conserve energy in three principal ways:

- Shading reduces the amount of radiant energy absorbed and stored by hardscape surfaces, thereby reducing the heat island effect.
- Transpiration converts moisture to water vapor, thereby cooling the air by using solar energy that would otherwise result in heating of the air.
- Reduction of wind speed plus the movement of outside air into interior spaces, and conductive heat loss where thermal conductivity is relatively high (e.g., glass windows) (Simpson, 1998).

The *heat island effect* describes the increase in urban temperatures in relation to surrounding suburban and rural areas. Heat islands are associated with an increase in hardscape and impervious surfaces. Trees and other vegetation within an urbanized environment help reduce the heat island effect by lowering air temperatures 4-6°F (5°C) compared with outside the green space (EPA, 2008). On a larger scale, temperature differences of more than 9°F (5°C) have been observed between city centers without adequate canopy coverage and more vegetated suburban areas (Akbari et al., 1992). The relative importance of these effects depends upon the size and configuration of trees and other landscape elements (McPherson, 1993). Tree spacing, crown spread, and vertical distribution of leaf area each influence the transport of warm air and pollutants along streets and out of urban canyons. Trees reduce conductive heat loss from buildings by reducing air movement into buildings and against conductive surfaces (e.g., glass, metal siding). Trees can reduce wind speed and the resulting air infiltration by up to 50%, translating into potential annual heating savings of 25% (Heisler, 1986).



*Trees reduce the amount of radiant energy absorbed and stored by hardscape surfaces through shading, thereby reducing the heat island effect.* 

#### **Electricity and Natural Gas Reduction**

Electricity and natural gas saved annually in Sacramento from both the shading and climate effects of trees is equal to 9,872 MWh (valued at over \$1.1 million) and 22,503 therms (\$33,136), for a total retail savings of approximately \$1.2 million and an average of \$13.15 per tree (Table 7). The species that contribute most to energy benefits on a per-tree basis are large-stature broadleaf evergreens and deciduous trees including *Ulmus americana* (American Elm), with an average value of \$41.56 and Ulmus procera (English elm) with an average value of \$39.98 per tree (Figure 10). On a per-tree basis, *Lagerstroemia indica* (crapemyrtle) provides \$1.06 in average energy benefits, just 0.35% of the total energy benefits. This is the least amount of energy benefits provided per tree, among prevalent tree species.

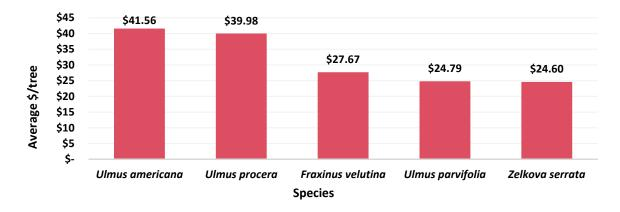


Figure 10: Top Five Species for Energy Benefits



*Trees in Sacramento contribute to electrical and natural gas reductions, for a total retail savings of approximately \$1.2 million and an average of \$13.15 per tree.* 

| Species                 | Total<br>Electricity<br>(MWh) | Electricity<br>(\$) | Total<br>Natural<br>Gas<br>(Therms) | Natural<br>Gas (\$) | Total<br>(\$) | % of Total<br>Tree<br>Numbers | %<br>of Total<br>\$ | Avg.<br>\$/tree |
|-------------------------|-------------------------------|---------------------|-------------------------------------|---------------------|---------------|-------------------------------|---------------------|-----------------|
| Platanus x acerifolia   | 2,541                         | 287,121             | 17,942                              | 26,419              | 313,540       | 15.54                         | 27.29               | 23.10           |
| Pistacia chinensis      | 410                           | 46,347              | -855                                | -1,259              | 45,089        | 5.19                          | 3.93                | 9.94            |
| Zelkova serrata         | 875                           | 98,827              | -2,591                              | -3,815              | 95,012        | 4.42                          | 8.27                | 24.60           |
| Lagerstroemia indica    | 33                            | 3,716               | 218                                 | 321                 | 4,037         | 4.36                          | 0.35                | 1.06            |
| Pyrus species           | 225                           | 25,408              | 2,002                               | 2,948               | 28,356        | 4.25                          | 2.47                | 7.63            |
| Quercus lobata          | 321                           | 36,322              | -939                                | -1,383              | 34,939        | 4.23                          | 3.04                | 9.45            |
| Sequoia sempervirens    | 425                           | 48,052              | 2,179                               | 3,209               | 51,260        | 3.33                          | 4.46                | 17.60           |
| Fraxinus velutina       | 453                           | 51,135              | 3,830                               | 5,640               | 56,775        | 2.35                          | 4.94                | 27.67           |
| Liquidambar styraciflua | 255                           | 28,782              | -856                                | -1,261              | 27,522        | 2.25                          | 2.40                | 14.03           |
| Acer rubrum             | 42                            | 4,765               | -285                                | -420                | 4,345         | 2.18                          | 0.38                | 2.28            |
| Quercus rubra           | 82                            | 9,263               | -334                                | -492                | 8,770         | 1.91                          | 0.76                | 5.26            |
| Washingtonia robusta    | 25                            | 2,832               | 261                                 | 384                 | 3,217         | 1.76                          | 0.28                | 2.10            |
| Ulmus procera           | 548                           | 61,880              | -3,249                              | -4,783              | 57,097        | 1.64                          | 4.97                | 39.98           |
| Prunus cerasifera       | 27                            | 3,039               | -377                                | -555                | 2,484         | 1.49                          | 0.22                | 1.91            |
| Cupressus sempervirens  | 49                            | 5,496               | -295                                | -435                | 5,061         | 1.45                          | 0.44                | 3.99            |
| Quercus agrifolia       | 119                           | 13,442              | -157                                | -232                | 13,210        | 1.36                          | 1.15                | 11.15           |
| Celtis occidentalis     | 46                            | 5,248               | 52                                  | 76                  | 5,324         | 1.34                          | 0.46                | 4.53            |
| Ginkgo biloba           | 43                            | 4,838               | 351                                 | 518                 | 5,356         | 1.32                          | 0.47                | 4.66            |
| Magnolia grandiflora    | 84                            | 9,532               | 684                                 | 1,007               | 10,540        | 1.31                          | 0.92                | 9.20            |
| Nyssa sylvatica         | 14                            | 1,574               | 128                                 | 189                 | 1,763         | 1.17                          | 0.15                | 1.72            |
| Quercus species         | 53                            | 5,955               | -165                                | -244                | 5,711         | 1.16                          | 0.50                | 5.62            |
| Celtis sinensis         | 98                            | 11,080              | 195                                 | 287                 | 11,367        | 1.15                          | 0.99                | 11.32           |
| Phoenix canariensis     | 170                           | 19,194              | 1,482                               | 2,183               | 21,376        | 1.13                          | 1.86                | 21.75           |
| Ulmus parvifolia        | 224                           | 25,334              | -671                                | -988                | 24,345        | 1.12                          | 2.12                | 24.79           |
| Ligustrum lucidum       | 27                            | 3,071               | 112                                 | 165                 | 3,236         | 1.11                          | 0.28                | 3.33            |
| Washingtonia filifera   | 22                            | 2,515               | 410                                 | 603                 | 3,118         | 1.07                          | 0.27                | 3.33            |
| Ulmus americana         | 339                           | 38,272              | -1,211                              | -1,783              | 36,489        | 1.01                          | 3.18                | 41.56           |
| All other species       | 2,323                         | 262,533             | 4,644                               | 6,838               | 269,371       | 29.39                         | 23.45               | 10.50           |
| Total                   | 9,872                         | <i>\$1,115,573</i>  | 22,503                              | \$33,136            | \$1,148,709   | 100%                          | 100%                | \$13.15         |

Table 7: Annual Energy Benefits for Sacramento's Most Prevalent Species

### Aesthetic, Property Value, and Socioeconomic Benefits

Trees provide beauty in the urban landscape, privacy to homeowners, improved human health, a sense of comfort and place, and habitat for urban wildlife. Research shows that trees promote better business by stimulating more frequent and extended shopping and a willingness to pay more for goods and parking (Wolf, 1999). Some of these benefits are captured as a percentage of the value of the property on which a tree stands. To determine the value of these less tangible benefits, i-Tree *Streets* uses research that compares differences in sales prices of homes to estimate the contribution associated with trees. Differences in housing prices in relation to the presence (or lack) of a street tree help define the aesthetic value of street trees in the urban environment.

The calculation of annual aesthetic and other benefits corresponds with a tree's annual increase in leaf area. When a tree is actively growing, leaf area may increase dramatically. Once a tree is mature, there may be little or no net increase in leaf area from one year to the next; thus, there is little or no incremental annual aesthetic benefit for that year, although the cumulative benefit over the course of the entire life of the tree may be large. Since this report represents a one-year sample snapshot of the inventoried tree population, aesthetic benefits reflect the increase in leaf area for each species population over the course of a single year.

The total annual benefit from Sacramento trees associated with property value increases and other less tangible benefits is over \$7.7 million, an average of \$88.65 per tree (Table 8). Among prevalent species, *Ulmus americana* (\$275.45) and *Zelkova serrata* (Japanese zelkova, \$195.95) provide the greatest per-tree aesthetic value annually (Figure 11).



Figure 11: Top Five Species for Aesthetic Benefits

| Species                 | Total<br>(\$) | % of Total<br>Tree<br>Numbers | % of<br>Total<br>\$ | Avg.<br>\$/tree |
|-------------------------|---------------|-------------------------------|---------------------|-----------------|
| Platanus x acerifolia   | 975,394       | 15.54                         | 12.60               | 71.86           |
| Pistacia chinensis      | 356,359       | 5.19                          | 4.60                | 78.60           |
| Zelkova serrata         | 756,746       | 4.42                          | 9.78                | 195.95          |
| Lagerstroemia indica    | 42,454        | 4.36                          | 0.55                | 11.14           |
| Pyrus species           | 269,494       | 4.25                          | 3.48                | 72.56           |
| Quercus lobata          | 283,246       | 4.23                          | 3.66                | 76.64           |
| Sequoia sempervirens    | 300,078       | 3.33                          | 3.88                | 103.05          |
| Fraxinus velutina       | 123,572       | 2.35                          | 1.60                | 60.22           |
| Liquidambar styraciflua | 320,185       | 2.25                          | 4.14                | 163.28          |
| Acer rubrum             | 164,421       | 2.18                          | 2.12                | 86.36           |
| Quercus rubra           | 110,804       | 1.91                          | 1.43                | 66.51           |
| Washingtonia robusta    | 25,545        | 1.76                          | 0.33                | 16.64           |
| Ulmus procera           | 170,092       | 1.64                          | 2.20                | 119.11          |
| Prunus cerasifera       | 129,553       | 1.49                          | 1.67                | 99.50           |
| Cupressus sempervirens  | 124,234       | 1.45                          | 1.60                | 98.05           |
| Quercus agrifolia       | 99,757        | 1.36                          | 1.29                | 84.18           |
| Celtis occidentalis     | 213,253       | 1.34                          | 2.75                | 181.65          |
| Ginkgo biloba           | 85,193        | 1.32                          | 1.10                | 74.15           |
| Magnolia grandiflora    | 32,009        | 1.31                          | 0.41                | 27.93           |
| Nyssa sylvatica         | 98,858        | 1.17                          | 1.28                | 96.73           |
| Quercus species         | 67,891        | 1.16                          | 0.88                | 66.82           |
| Celtis sinensis         | 165,749       | 1.15                          | 2.14                | 165.09          |
| Phoenix canariensis     | 4,014         | 1.13                          | 0.05                | 4.08            |
| Ulmus parvifolia        | 182,463       | 1.12                          | 2.36                | 185.81          |
| Ligustrum lucidum       | 57,470        | 1.11                          | 0.74                | 59.13           |
| Washingtonia filifera   | 14,162        | 1.07                          | 0.18                | 15.15           |
| Ulmus americana         | 241,847       | 1.01                          | 3.12                | 275.45          |
| All other species       | 2,326,457     | 29.39                         | 30.05               | 13,835          |
| Citywide Total          | \$7,741,299   | 100%                          | 100%                | \$88.65         |

Table 8: Annual Aesthetic Benefits from Sacramento's Most Prevalent Species

## **Annual Per Tree Benefits of Most Prevalent Species**

Of Sacramento's most prevalent species, *Ulmus americana* (American elm) provides the greatest cumulative annual per tree benefits at \$389.44/ tree. For the species that represent less than 1% of the population, the cumulative annual benefit of those trees is less a \$1 dollar per tree.



Average Benefits \$/ tree

Figure 12: Summary of Annual per Tree Benefits for Most Prevalent Species

| Species                 | Energy  | CO <sub>2</sub> | Air Quality | Stormwater | Aesthetic<br>/Other | Total    |
|-------------------------|---------|-----------------|-------------|------------|---------------------|----------|
| Platanus x acerifolia   | 23.1    | 1.38            | 16.89       | 8.84       | 71.86               | 122.07   |
| Pistacia chinensis      | 9.94    | 0.8             | 8.44        | 2.77       | 78.6                | 100.55   |
| Zelkova serrata         | 24.6    | 1.96            | 29.61       | 8.83       | 195.95              | 260.94   |
| Lagerstroemia indica    | 1.06    | 0.08            | 1.19        | 0.33       | 11.14               | 13.8     |
| Pyrus species           | 7.63    | 0.63            | 7.6         | 2.37       | 72.56               | 90.8     |
| Quercus lobata          | 9.45    | 1.42            | 2.98        | 6.91       | 76.64               | 97.4     |
| Sequoia sempervirens    | 17.6    | 2.19            | 20.29       | 12.06      | 103.05              | 155.19   |
| Fraxinus velutina       | 27.67   | 1.84            | 26.74       | 7.73       | 60.22               | 124.2    |
| Liquidambar styraciflua | 14.03   | 1.67            | -12.45      | 3.92       | 163.28              | 170.45   |
| Acer rubrum             | 2.28    | 0.29            | 2.31        | 0.66       | 86.36               | 91.9     |
| Quercus rubra           | 5.26    | 1               | 2.34        | 3.54       | 66.51               | 78.66    |
| Washingtonia robusta    | 2.1     | 0.27            | 1.85        | 1.59       | 16.64               | 22.44    |
| Ulmus procera           | 39.98   | 2.06            | 58.17       | 18.84      | 119.11              | 238.16   |
| Prunus cerasifera       | 1.91    | 0.5             | 2.47        | 1.53       | 99.5                | 105.91   |
| Cupressus sempervirens  | 3.99    | 0.51            | 4.82        | 3.19       | 98.05               | 110.57   |
| Quercus agrifolia       | 11.15   | 1.32            | 1.22        | 9.3        | 84.18               | 107.18   |
| Celtis occidentalis     | 4.53    | 0.52            | 5.11        | 1.43       | 181.65              | 193.24   |
| Ginkgo biloba           | 4.66    | 0.6             | 3.46        | 1.13       | 74.15               | 84       |
| Magnolia grandiflora    | 9.2     | 0.62            | 6.69        | 5.21       | 27.93               | 49.65    |
| Nyssa sylvatica         | 1.72    | 0.19            | 1.77        | 0.6        | 96.73               | 101.01   |
| Quercus species         | 5.62    | 0.94            | 1.82        | 4.09       | 66.82               | 79.3     |
| Celtis sinensis         | 11.32   | 0.98            | 13.47       | 3.88       | 165.09              | 194.74   |
| Phoenix canariensis     | 21.75   | 1.21            | 20.61       | 7.15       | 4.08                | 54.8     |
| Ulmus parvifolia        | 24.79   | 2.08            | 29.1        | 8.36       | 185.81              | 250.14   |
| Ligustrum lucidum       | 3.33    | 0.32            | 4.32        | 2.16       | 59.13               | 69.25    |
| Washingtonia filifera   | 3.33    | 0.27            | 3.54        | 2.22       | 15.15               | 24.5     |
| Ulmus americana         | 41.56   | 2.88            | 52.97       | 16.57      | 275.45              | 389.44   |
| All other species       | 0.03    | 0               | 0.03        | 0.02       | 0.27                | 0.35     |
| Citywide Total          | \$13.15 | \$1.11          | \$11.36     | \$5.78     | \$88.65             | \$120.06 |

Table 9: Summary of Annual Per-Tree Benefits of Prevalent Species

### **Net Benefits and Benefit versus Investment Ratio (BIR)**

Sacramento receives substantial benefits from its public tree resource (Figure 13); however, managers should examine the investments involved in preserving the public tree resource and the benefits that it provides.

A *benefit-investment ratio* (BIR) is an indicator used to summarize the overall value created compared to the investments of a given resource. For this analysis, BIR is the ratio of the total value of benefits provided by all Sacramento trees, compared to the cost associated with their management.

## **Benefits**

Sacramento's public tree resource has beneficial effects on the environment. Approximately \$2.7 million of the total annual benefits quantified in this study are environmental services (Figure 13). Annually, Sacramento trees provide a total benefit of nearly \$10.5 million, a value of \$120.06 per tree and \$21.17 per capita. Individual components of the environmental benefits include: stormwater management for \$504,732 (4.8%), improved air quality \$992,296 (9.5%), carbon reductions of \$97,275 (0.9%), and energy savings of nearly \$1.2 million (11.0%) (Table 10). The remainder of the total annual benefits, over \$7.7 million (73.8%), are related to aesthetic and socioeconomic benefits including increased property values.

The total estimated benefits provided by Sacramento's public tree resource is nearly \$10.5 million, a value of \$120.06 per tree and \$21.17 per capita. These benefits are realized on an annual basis.

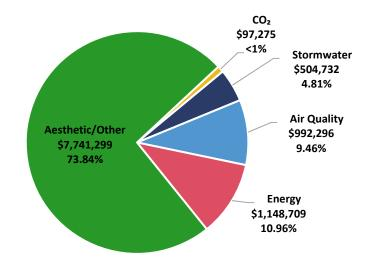


Figure 13: Annual Benefits from Sacramento's Public Trees

#### Total Annual Benefits: \$10,484,311

#### Average Annual Per Tree Benefit: \$120.06

#### Average Annual Per Capita Benefit: \$21.17

A limitation of the annual benefits summary is that it does not fully account for all benefits provided by the public tree resource, as some benefits are intangible and/or difficult to quantify, such as impacts on psychological health, crime, and violence.

Empirical evidence of these benefits does exist (Wolf, 2007; Kaplan, 1989; Ulrich, 1986), but there is limited knowledge about the physical processes at work and the complex nature of interactions make quantification imprecise. Tree growth and mortality rates are highly variable. A true and full accounting of benefits and investments must consider variability among sites (e.g., tree species, growing conditions, maintenance practices) throughout the City, as well as variability in tree growth. In other words, trees are worth far more than what one can ever quantify!

### Investment

Investment costs were provided by the City of Sacramento (Table 10). The total annual cost of managing the public tree resource is approximately \$8.2 million, the bulk of which goes to operational costs for Urban Forestry and tree contracts (73.3%) and the remainder to green waste management (20.6%).

### **Benefit versus Investment Ratio**

When the Sacramento's annual estimated expenditure (or investment) of \$8.2 million in this resource is considered, the net annual benefit (benefits minus investment) to the City is \$2.3 million. The average net benefit for an individual tree at Sacramento is \$26.16. The average per capita net benefit provided by community trees is \$4.61. Therefore, Sacramento is currently receiving \$1.28 in benefits for every \$1 invested in community trees.

| Benefits        | Total (\$)   | \$/Tree  | \$/Capita |
|-----------------|--------------|----------|-----------|
| Energy          | 1,148,709    | 13.15    | 2.32      |
| CO <sub>2</sub> | 97,275       | 1.11     | 0.20      |
| Air Quality     | 992,296      | 11.36    | 2.00      |
| Stormwater      | 504,732      | 5.78     | 1.02      |
| Aesthetic/Other | 7,741,299    | 88.65    | 15.63     |
| Total Benefits  | \$10,484,311 | \$120.06 | \$21.17   |

Table 10: Benefits and Investments in the Public tree resource of Sacramento

| Investments              |                |         |         |
|--------------------------|----------------|---------|---------|
| Operations               | 6,400,000      | 73.29   | 12.92   |
| Green Waste Disposal     | 1,800,000      | 20.61   | 3.63    |
| Total Investments        | \$8,200,000    | \$93.90 | \$16.56 |
|                          |                |         |         |
| Net Benefits             | \$2,284,311.44 | \$26.16 | \$4.61  |
|                          |                |         |         |
| Benefit-Investment Ratio | 1.28           |         |         |

# Conclusion

This analysis describes the current structural characteristics of Sacramento's tree resource, using established tree sampling, numerical modeling, and statistical methods to provide a general accounting of the benefits. The analysis provides a "snapshot" of this resource at its current population, structure, and condition. Trees are providing quantifiable impacts on air quality, reduction in atmospheric CO<sub>2</sub>, stormwater runoff, and aesthetic benefits. The 87,324 trees provide cumulative annual benefits worth over \$10.5 million, a value of \$120.06 per tree and \$21.17 per capita.

Industry standards suggest that no one tree species should represent more than 10% of the urban forest. Sacramento only has one species, *Platanus x acerifolia*, that represents greater than 10% of the population. Future new and replacement tree plantings should focus on increasing species diversity and reducing reliance on *Platanus x acerifolia*.

Sacramento's public tree resource is comprised primarily of younger trees, with 61.1% of the population less than 12 inches DBH. Sacramento should continue to focus resources on preserving existing and mature trees to promote health, strong structure, tree longevity, and manage risk. Structural and training pruning for young trees will maximize the value of this resource, reduce long-term maintenance costs, and ensure that as trees mature they provide the greatest benefits.


Based on this resource analysis, Davey Resource Group recommends that the City continue to implement the following best practices:

- Provide structural pruning for young trees and a regular pruning cycle for all trees.
- Protect existing trees and manage risk with regular inspection to identify and mitigate structural and age-related defects to manage risk and reduce the likelihood of tree and branch failure.
- Increase species diversity in new and replacement tree plantings to reduce reliance on the most prevalent species.
- Continue to maintain and update the inventory database, including tracking tree growth and condition during regular pruning cycles.

The City can better anticipate future trends with an understanding of the status of the tree population and can also anticipate challenges and devise plans to increase the current level of benefits. Performance data from this analysis can be used to make determinations regarding species selection, distribution, and maintenance policies. Documenting current structure is necessary for establishing goals and performance objectives and can serve as a benchmark for measuring future success. Information from the public tree resource analysis can be referenced in development of a public tree resource management or master plan. An urban forest master plan is a critical tool for successful public tree resource management, inspiring commitment and providing vision for communication with key decision-makers both inside and outside the organization.

Sacramento's trees are of vital importance to the environmental, social, and economic well-being of the community. Trees are a valued community resource, a vital component of the City infrastructure, and an important part of the community's identity. The inventory data can be used

to plan a proactive and forward-looking approach to the future care of public trees. Updates should continue to be incorporated into the inventory a regular maintenance is performed, including updating the DBH and condition of existing trees. Current and complete inventory data will help staff to more efficiently track maintenance activities and tree health and will provide a strong basis for making informed management decisions. A continued commitment to planting, maintaining, and preserving these trees, will support the health and welfare of the City and community at large.



Sacramento's 87,324 public trees provide cumulative annual benefits worth over \$10.5 million.

## **Appendix A: Methodology**

In 2017, the City of Sacramento provided public tree inventory data to Davey Resource Group. This inventory included details about each tree, including species, size, and condition. DRG formatted the data for use in i-Tree *Streets*, a STRATUM Analysis Tool (Streets v 5.1.5; i-Tree v 6.1.15). i-Tree *Streets* assesses tree population structure and the function of those trees, such as their role in energy use, air pollution removal, stormwater interception, carbon dioxide removal, and property value increases. To analyze the economic benefits of Sacramento's public trees, i-Tree *Streets* calculates the dollar value of annual resource functionality. This analysis combines the results of the tree inventory with benefit modeling data to produce information regarding resource structure, function, and value for use in determining management recommendations. i-Tree *Streets* regionalizes the calculations of its output by incorporating detailed reference city project information for 17 climate zones across the United States. Sacramento is in the Inland Valleys Climate Zone. The reference city is Modesto, California.

An annual resource unit was determined on a per tree basis for each of the modeled benefits. Resource units are measured as MWh of electricity saved per tree; MBtu of natural gas conserved per tree; pounds of atmospheric CO<sub>2</sub> reduced per tree; pounds of NO<sub>2</sub>, SO<sub>2</sub>, O<sub>3</sub>, PM<sub>10</sub>, and VOCs reduced per tree; cubic feet of stormwater runoff reduced per tree; and square feet of leaf area added per tree to increase property values. Price values assigned to each resource unit (tree) were generated based on economic indicators of society's willingness to pay for the environmental benefits trees provide. The City of Sacramento provided the estimated investment costs.

Estimates of benefits are initial approximations as some benefits are difficult to quantify (e.g. impacts on psychological health, crime, and violence). In addition, limited knowledge about the physical processes at work and their interactions makes estimates imprecise (e.g., fate of air pollutants trapped by trees and then washed to the ground by rainfall). Therefore, this method of quantification provides first-order approximations based on current research. It is intended to be a general accounting of the benefits produced by urban trees.

i-Tree *Streets* default values (Table 11) from the South Climate Zone were used for all benefit prices except for the median home value, and electrical and natural gas rates. Using these rates, the magnitude of the benefits provided by the public tree resource was calculated using i-Tree *Streets*. Electrical and gas rates, and program investment costs were supplied by public tree resource managers for Sacramento.

| Benefits                | Price   | Unit      | Source                           |
|-------------------------|---------|-----------|----------------------------------|
| Electricity             | 0.131   | \$/Kwh    | Pacific Gas and Electric Company |
| Natural Gas             | 1.4726  | \$/Therm  | Pacific Gas and Electric Company |
| CO <sub>2</sub>         | 0.0075  | \$/lb     | i-Tree Default                   |
| PM <sub>10</sub>        | 9.41    | \$/lb     | i-Tree Default                   |
| NO <sub>2</sub>         | 12.79   | \$/lb     | i-Tree Default                   |
| SO <sub>2</sub>         | 3.72    | \$/lb     | i-Tree Default                   |
| VOC                     | 4.69    | \$/lb     | i-Tree Default                   |
| Stormwater Interception | 0.0078  | \$/gallon | i-Tree Default                   |
| Median Home Price       | 342,800 | \$        | Zillow                           |

Table 11: Benefit Prices Used in This Analysis



The status of the tree population and can help the city anticipate challenges and devise plans to increase the current level of benefits.

## **Appendix B: References**


- Akbari H, Davis S, Dorsano S, Huang J, Winnett S, eds. 1992. Cooling Our Communities: A Guidebook on Tree Planting and Light-Colored Surfacing. Washington, DC. U.S. Environmental Protection Agency. 26 p.
- Bell ML, McDermott A, Zeger SL, Samet JM, Dominici F. 2004. Ozone and Short-Term Mortality in 95 US Urban Communities, 1987-2000. Journal of the American Medical Association 292:2372-2378.

City Profiles. (2017). Retrieved January 14, 2018 from:

http://parkscore.tpl.org/city.php?city=Sacramento#sm.0000zld5d613waderxsoekfp6yydo

- Clark JR, Matheny NP, Cross G, Wake V. 1997. A Model of Urban Forest Sustainability. Journal of Arboriculture 23(1):17-30.
- CTLA. 1992. Guide for Plant Appraisal. 8th ed. Savoy, IL: ISA. 103 p.
- CUFR. 2017. Center for Urban Forest Research Pacific Southwest Research Station. http://www.fs.fed.us/psw/programs/cufr/
- Cullen S. 2002. Tree Appraisal: Can Depreciation Factors Be Rated Greater than 100%? Journal of Arboriculture 28(3):153-158.
- EPA, 2008. Trees and Vegetation: Reducing Urban Heat Islands: Compedium Strategies. https://www.epa.gov/sites/production/files/201408/documents/treesandvegcompendium\_c h2.pdf
- EPA, 2013. US Environmental Protection Agency. Environmental Topics. Heat Island Effect. www.epa.gov/heatisland/about/index.htm
- Heisler GM. 1986. Energy Savings with Trees. Journal of Arboriculture 12(5):113–125.
- i-Tree, Streets, http://www.itreetools.org/
- Kaplan R, Kaplan S. 1989. The Experience of Nature: A Psychological Perspective. Cambridge: Cambridge University Press.
- Maco SE, McPherson EG. 2003. A Practical Approach to Assessing Structure, Function, and Value of Street Tree Populations in Small Communities. Journal of Arboriculture 29(2):84-97.
- McPherson EG, Rowntree RA. 1989. Using Structural Measures to Compare Twenty-two US Street Tree Populations. Landscape Journal 8:13-23.
- McPherson EG. 1993. Evaluating the Cost-Effectiveness of Shade Trees for Demand-Side Management. Electricity Journal 6(9):57-65.
- Richards NA. 1982/83. Diversity and Stability in a Street Tree Population. Urban Ecology. 7:159– 171.
- Simpson JR. 1998. Urban Forest Impacts on Regional Space Conditioning Energy Use: Sacramento County Case Study. Journal of Arboriculture 24(4): 201–214.
- Timeline. (2001-2004). Retrieved March 20, 2018, from http://sacramentohistory.org/resources\_timeline.html
- Ulrich, RS. 1986. Human Responses to Vegetation and Landscapes. Landscape and Urban Planning, 13, 29-44.
- Watson G. 2002. Comparing Formula Methods of Tree Appraisal. Journal of Arboriculture 28(1): 11-18.
- Wolf, K. L. 1999. Nature and Commerce: Human Ecology in Business Districts. In C. Kollin (ed.) Building Cities of Green: Proceedings of the 9th NationI11 Urban Forest Conference. Washington D.C.: American Forests.

Wolf, K.L. 2007. The Environmental Psychology of Trees. International Council of Shopping Centers Research Review. 14, 3:39-43. Appendix C: Tables



Sacramento's trees are of vital importance to the environmental, social, and economic well-being of the community.

# **Appendix C: Tables**

| Botanical Name            | Common Name            | Total |
|---------------------------|------------------------|-------|
| Acacia species            | Acacia species         | 129   |
| Acer buergerianum         | trident maple          | 572   |
| Acer negundo              | boxelder               | 54    |
| Acer palmatum             | Japanese maple         | 308   |
| Acer platanoides          | Norway maple           | 78    |
| Acer rubrum               | red maple              | 1,904 |
| Acer saccharinum          | silver maple           | 358   |
| Acer species              | maple                  | 639   |
| Acer tataricum ginnala    | Amur maple             | 68    |
| Acer x freemanii          | Freeman maple          | 3     |
| Aesculus californica      | California buckeye     | 16    |
| Aesculus californica      | California buckeye     | 1     |
| Aesculus carnea           | red horsechestnut      | 40    |
| Aesculus pavia            | red buckeye            | 34    |
| Ailanthus altissima       | tree of heaven         | 165   |
| Albizia julibrissin       | silk tree              | 129   |
| Alnus cordata             | Italian alder          | 152   |
| Alnus rhombifolia         | white alder            | 143   |
| Araucaria species         | Araucaria species      | 2     |
| Arbutus unedo             | strawberry tree        | 189   |
| Arecastrum romanzoffianum | queen palm             | 96    |
| Betula pendula            | European white birch   | 279   |
| Betula species            | birch                  | 63    |
| Brachychiton populneus    | bottle tree            | 8     |
| Callistemon citrinus      | lemon bottlebrush      | 8     |
| Callistemon viminalis     | weeping bottlebrush    | 36    |
| Calocedrus decurrens      | incense cedar          | 272   |
| Carpinus betulus          | European hornbeam      | 16    |
| Carpinus caroliniana      | American hornbeam      | 19    |
| Carya illinoensis         | pecan                  | 155   |
| Casuarina equisetifolia   | river-she oak          | 492   |
| Catalpa speciosa          | horsetail tree         | 166   |
| Cedrus atlantica          | atlas cedar            | 50    |
| Cedrus deodara            | deodar cedar           | 679   |
| Celtis australis          | European hackberry     | 334   |
| Celtis occidentalis       | northern hackberry     | 1,174 |
| Celtis reticulata         | western hackberry      | 296   |
| Celtis sinensis           | Chinese hackberry      | 1,004 |
| Ceratonia siliqua         | Carob                  | 67    |
| Cercis canadensis         | eastern redbud         | 256   |
| Cercis species            | redbud                 | 526   |
| Chamaerops humilis        | Mediterranean fan palm | 27    |

Table 12: Botanical and Common Species Names

| Botanical Name                  | Common Name                  | Total |
|---------------------------------|------------------------------|-------|
| Chionanthus retusus             | Chinese fringe tree          | 85    |
| Chitalpa tashkentensis          | chitalpa                     | 81    |
| Cinnamomum camphora             | camphor tree                 | 782   |
| Citrus species                  | citrus                       | 324   |
| Cornus florida                  | eastern dogwood              | 58    |
| Cornus species                  | dogwood species              | 74    |
| Crataegus laevigata             | smooth hawthorn              | 145   |
| Crataegus lavallei              | Washington hawthorn          | 110   |
| Cupressocyparis X leylandii     | Japanese cryptomeria         | 85    |
| Cupressus arizonica             | Leyland cypress              | 83    |
| Cupressus macrocarpa            | Arizona cypress              | 44    |
| Cupressus sempervirens          | Italian cypress              | 1,267 |
| Diospyros kaki                  | Japanese persimmon           | 7     |
| Dodonaea viscosa                | hobseed bush                 | 6     |
| Eriobotrya deflexa              | bronze loquat                | 11    |
| Eriobotrya japonica             | loquat tree                  | 128   |
| Eucalyptus cinerea              | silver dollar tree           | 2     |
| Eucalyptus globulus             | blue gum                     | 373   |
| Eucalyptus nicholii             | peppermint gum               | 1     |
| Eucalyptus polyanthemos         | silver dollar gum eucalyptus | 7     |
| Eucalyptus sideroxylon          | red ironbark                 | 3     |
| Eucalyptus species              | gum                          | 202   |
| Fagus sylvatica                 | European beech               | 82    |
| Feijoa sellowiana               | pineapple guava              | 6     |
| Ficus nitida                    | Indian laurel fig            | 30    |
| Ficus rubiginosa                | rusty-leaf fig               | 16    |
| Fortunella species              | kumquat spp                  | 12    |
| Fraxinus angustifolia 'Raywood' | raywood ash                  | 93    |
| Fraxinus excelsior              | European ash                 | 7     |
| Fraxinus pennsylvanica          | green ash                    | 526   |
| Fraxinus species                | Ash species                  | 294   |
| Fraxinus uhdei                  | evergreen ash                | 25    |
| Fraxinus velutina               | velvet ash                   | 44    |
| Fraxinus velutina 'Modesto'     | Modesto ash                  | 2,052 |
| Geijera parviflora              | Australian willow            | 46    |
| Ginkgo biloba                   | ginkgo                       | 1,149 |
| Gleditsia triacanthos           | honeylocust                  | 307   |
| Grevillea robusta               | silk oak                     | 12    |
| Gymnocadus dioicus              | Kentucky coffeetree          | 2     |
| llex aquifolium                 | holly                        | 27    |
| Jacaranda mimosifolia           | jacaranda                    | 42    |
| Juglans hindsii                 | hind walnut                  | 79    |
| Juglans nigra                   | black walnut                 | 110   |
| Juglans regia                   | English walnut               | 109   |
| Juniperus species               | juniper                      | 444   |

| Botanical Name            | Common Name             | Total  |
|---------------------------|-------------------------|--------|
| Koelreuteria bipinnata    | flame tree              | 4      |
| Koelreuteria paniculata   | goldenrain tree         | 129    |
| Laburnum anagyroides      | goldenchain tree        | 8      |
| Lagerstroemia indica      | crapemyrtle             | 3,810  |
| Lagerstroemia species     | crape myrtle hybrid     | 29     |
| Laurus nobilis            | laurel de olor          | 234    |
| Ligustrum japonica        | Chinese privet          | 2      |
| Ligustrum lucidum         | Japanese privet         | 972    |
| Liquidambar formosana     | Chinese sweet gum       | 16     |
| Liquidambar styraciflua   | sweetgum                | 1,961  |
| Liriodendron tulipifera   | tulip tree              | 716    |
| Magnolia grandiflora      | southern magnolia       | 1,146  |
| Magnolia stellata         | star magnolia           | 39     |
| Magnolia x soulangiana    | saucer magnolia         | 152    |
| Malus species             | flowering crabapple     | 424    |
| Maytenus boaria           | mayten tree             | 32     |
| Melia azedarach           | chinaberry              | 47     |
| Metasequoia glyptostroboi | dawn redwood            | 41     |
| Morus alba                | white mulberry          | 593    |
| Musa species              | Banana                  | 40     |
| Nerium oleander           | oleander                | 55     |
| Nyssa sylvatica           | black tupelo            | 1,022  |
| Olea europaea             | olive                   | 240    |
| Other species             | Other species           | 149    |
| Parrotia persica          | Persian parrotia        | 1      |
| Paulownia tomentosa       | empress tree            | 12     |
| Persea species            | Avocado                 | 6      |
| Phoenix canariensis       | Canary Island date palm | 983    |
| Photinia x fraseri        | fraser photinia         | 18     |
| Picea abies               | Norway spruce           | 13     |
| Picea pungens             | blue spruce             | 64     |
| Pinus canariensis         | Canary Island pine      | 287    |
| Pinus eldarica            | Mondell pine            | 170    |
| Pinus halepensis          | Aleppo pine             | 158    |
| Pinus pinea               | Italian stone pine      | 38     |
| Pinus ponderosa           | Ponderosa pine          | 17     |
| Pinus radiata             | Monterey pine           | 109    |
| Pinus species             | Pine                    | 835    |
| Pinus thunbergiana        | Japanese black pine     | 76     |
| Pistacia atlantica        | Mt. Atlas mastic tree   | 16     |
| Pistacia chinensis        | Chinese pistache        | 4,534  |
| Platanus racemosa         | western sycamore        | 607    |
| Platanus X acerifolia     | London planetree        | 13,574 |
| Platycladus orientalis    | oriental arborvitae     | 151    |
| Podocarpus gracilior      | fern pine               | 8      |

| Botanical Name             | Common Name               | Total |
|----------------------------|---------------------------|-------|
| Podocarpus macrophyllus    | yew pine                  | 1     |
| Podocarpus species         | podocarpus                | 10    |
| Populus alba               | white poplar              | 26    |
| Populus fremontii          | Fremont cottonwood        | 449   |
| Populus grandidentata      | bigtooth aspen            | 18    |
| Populus nigra italica      | Lombardy poplar           | 46    |
| Prunus caroliniana         | cherry laurel             | 48    |
| Prunus cerasifera          | cherry plum               | 1,302 |
| Prunus dulcis              | European plum             | 107   |
| Prunus laurocerasus        | almond                    | 7     |
| Prunus Iyonii              | Catalina cherry           | 14    |
| Prunus serrulata           | Japanese flowering cherry | 96    |
| Prunus species             | plum                      | 614   |
| Pseudotsuga menziesii      | Douglas fir               | 21    |
| Pterocarya stenoptera      | Chinese wingnut           | 4     |
| Punica granatum            | pomegranate               | 13    |
| Pyrus kawakamii            | evergreen pear            | 344   |
| Pyrus species              | pear                      | 3,714 |
| Quercus agrifolia          | coastal live oak          | 1,185 |
| Quercus castaneafolia      | chestnut-leaved oak       | 39    |
| Quercus coccinea           | scarlet oak               | 427   |
| Quercus douglasii          | blue oak                  | 486   |
| Quercus ilex               | holly oak                 | 57    |
| Quercus kelloggii          | valley oak                | 14    |
| Quercus lobata             | burr oak                  | 3,696 |
| Quercus macrocarpa         | pin oak                   | 45    |
| Quercus palustris          | pin oak                   | 287   |
| Quercus phellos            | willow oak                | 94    |
| Quercus rubra              | northern red oak          | 1,666 |
| Quercus species            | oak                       | 1,016 |
| Quercus suber              | cork oak                  | 529   |
| Quercus virginiana         | southern live oak         | 307   |
| Quercus wislizeni          | interior live oak         | 594   |
| Rhus lancea                | African sumac             | 44    |
| Robinia ambigua idahoensis | Idaho locust              | 63    |
| Robinia pseudoacacia       | black locust              | 160   |
| Salix babylonica           | weeping willow            | 43    |
| Salix species              | willow                    | 274   |
| Sapium sebiferum           | Chinese tallowtree        | 372   |
| Schinus molle              | California peppertree     | 48    |
| Sequoia sempervirens       | coast redwood             | 2,912 |
| Sequoiadendron giganteum   | Japanese pagoda tree      | 65    |
| Sophora japonica           | Japanese pagoda tree      | 133   |
| Taxodium distichum         | baldcypress               | 83    |
| Taxus brevifolia           | Pacific yew               | 31    |

| Botanical Name           | Common Name        | Total |
|--------------------------|--------------------|-------|
| Thuja species            | cedar species      | 53    |
| Tilia americana          | American linden    | 303   |
| Tilia cordata            | little-leaf linden | 719   |
| Trachycarpus fortunei    | windmill palm      | 56    |
| Ulmus americana          | American elm       | 878   |
| Ulmus parvifolia         | Chinese elm        | 982   |
| Ulmus procera            | English elm        | 1,428 |
| Ulmus pumila             | Siberian elm       | 153   |
| Ulmus spp                | elm                | 686   |
| Umbellularia californica | California laurel  | 93    |
| Unknown species          | Unknown species    | 43    |
| Vitex negundo            | chastetree         | 6     |
| Washingtonia filifera    | California palm    | 935   |
| Washingtonia robusta     | Mexican fan palm   | 1,535 |
| Xylosma congestum        | xylosma            | 7     |
| Yucca faxoniana          | уисса              | 144   |
| Zelkova serrata          | Japanese zelkova   | 3,862 |
|                          |                    |       |

### Table 13: Importance Value for All Tree Species

| Species                 | Number<br>of Trees | % of<br>Total<br>Trees | Leaf Area<br>(ft²) | % of<br>Total<br>Leaf<br>Area | Canopy<br>Cover<br>(ft²) | % of<br>Total<br>Canopy<br>Cover | Importance<br>Value |
|-------------------------|--------------------|------------------------|--------------------|-------------------------------|--------------------------|----------------------------------|---------------------|
| Platanus x acerifolia   | 13,574             | 15.54                  | 48,887,051         | 19.78                         | 15,759,151               | 26.69                            | 20.67               |
| Pistacia chinensis      | 4,534              | 5.19                   | 6,687,978          | 2.71                          | 2,231,630                | 3.78                             | 3.89                |
| Zelkova serrata         | 3,862              | 4.42                   | 30,982,488         | 12.53                         | 5,481,803                | 9.29                             | 8.75                |
| Lagerstroemia indica    | 3,810              | 4.36                   | 593,904            | 0.24                          | 232,652                  | 0.39                             | 1.67                |
| Pyrus species           | 3,714              | 4.25                   | 3,458,027          | 1.40                          | 1,198,868                | 2.03                             | 2.56                |
| Quercus lobata          | 3,696              | 4.23                   | 6,754,366          | 2.73                          | 1,775,252                | 3.01                             | 3.32                |
| Sequoia sempervirens    | 2,912              | 3.33                   | 8,674,381          | 3.51                          | 2,409,903                | 4.08                             | 3.64                |
| Fraxinus velutina       | 2,052              | 2.35                   | 8,794,875          | 3.56                          | 2,704,469                | 4.58                             | 3.50                |
| Liquidambar styraciflua | 1,961              | 2.25                   | 7,200,300          | 2.91                          | 1,183,207                | 2.00                             | 2.39                |
| Acer rubrum             | 1,904              | 2.18                   | 689,209            | 0.28                          | 219,007                  | 0.37                             | 0.94                |
| Quercus rubra           | 1,666              | 1.91                   | 1,488,208          | 0.60                          | 446,005                  | 0.76                             | 1.09                |
| Washingtonia robusta    | 1,535              | 1.76                   | 248,264            | 0.10                          | 124,668                  | 0.21                             | 0.69                |
| Ulmus procera           | 1,428              | 1.64                   | 33,821,717         | 13.68                         | 4,089,201                | 6.93                             | 7.41                |
| Prunus cerasifera       | 1,302              | 1.49                   | 541,698            | 0.22                          | 123,376                  | 0.21                             | 0.64                |
| Cupressus sempervirens  | 1,267              | 1.45                   | 1,072,887          | 0.43                          | 253,346                  | 0.43                             | 0.77                |
| Quercus agrifolia       | 1,185              | 1.36                   | 3,112,977          | 1.26                          | 684,353                  | 1.16                             | 1.26                |
| Celtis occidentalis     | 1,174              | 1.34                   | 1,074,515          | 0.43                          | 273,499                  | 0.46                             | 0.75                |
| Ginkgo biloba           | 1,149              | 1.32                   | 972,003            | 0.39                          | 218,011                  | 0.37                             | 0.69                |

| Species                 | Number<br>of Trees | % of<br>Total<br>Trees | Leaf Area<br>(ft²) | % of<br>Total<br>Leaf<br>Area | Canopy<br>Cover<br>(ft²) | % of<br>Total<br>Canopy<br>Cover | Importance<br>Value |
|-------------------------|--------------------|------------------------|--------------------|-------------------------------|--------------------------|----------------------------------|---------------------|
| Magnolia grandiflora    | 1,146              | 1.31                   | 1,453,479          | 0.59                          | 441,999                  | 0.75                             | 0.88                |
| Nyssa sylvatica         | 1,022              | 1.17                   | 317,647            | 0.13                          | 77,189                   | 0.13                             | 0.48                |
| Quercus species         | 1,016              | 1.16                   | 1,104,006          | 0.45                          | 292,181                  | 0.49                             | 0.70                |
| Celtis sinensis         | 1,004              | 1.15                   | 2,431,229          | 0.98                          | 622,662                  | 1.05                             | 1.06                |
| Phoenix canariensis     | 983                | 1.13                   | 1,080,024          | 0.44                          | 1,028,218                | 1.74                             | 1.10                |
| Ulmus parvifolia        | 982                | 1.12                   | 6,524,910          | 2.64                          | 1,364,090                | 2.31                             | 2.02                |
| Ligustrum lucidum       | 972                | 1.11                   | 505,371            | 0.20                          | 157,320                  | 0.27                             | 0.53                |
| Washingtonia filifera   | 935                | 1.07                   | 312,646            | 0.13                          | 152,631                  | 0.26                             | 0.49                |
| Ulmus americana         | 878                | 1.01                   | 15,827,795         | 6.40                          | 2,248,993                | 3.81                             | 3.74                |
| Pinus species           | 835                | 0.96                   | 1,684,418          | 0.68                          | 450,323                  | 0.76                             | 0.80                |
| Cinnamomum camphora     | 782                | 0.90                   | 4,215,155          | 1.71                          | 682,981                  | 1.16                             | 1.25                |
| Tilia cordata           | 719                | 0.82                   | 953,522            | 0.39                          | 262,860                  | 0.45                             | 0.55                |
| Liriodendron tulipifera | 716                | 0.82                   | 2,863,163          | 1.16                          | 359,811                  | 0.61                             | 0.86                |
| Ulmus spp               | 686                | 0.79                   | 1,115,071          | 0.45                          | 276,464                  | 0.47                             | 0.57                |
| Cedrus deodara          | 679                | 0.78                   | 1,606,170          | 0.65                          | 461,084                  | 0.78                             | 0.74                |
| Acer species            | 639                | 0.73                   | 461,742            | 0.19                          | 156,346                  | 0.26                             | 0.39                |
| Prunus species          | 614                | 0.70                   | 177,875            | 0.07                          | 63,331                   | 0.11                             | 0.29                |
| Platanus racemosa       | 607                | 0.70                   | 1,295,129          | 0.52                          | 408,524                  | 0.69                             | 0.64                |
| Quercus wislizeni       | 594                | 0.68                   | 810,717            | 0.33                          | 199,738                  | 0.34                             | 0.45                |
| Morus alba              | 593                | 0.68                   | 1,389,049          | 0.56                          | 484,089                  | 0.82                             | 0.69                |
| Acer buergerianum       | 572                | 0.66                   | 454,892            | 0.18                          | 173,506                  | 0.29                             | 0.38                |
| Quercus suber           | 529                | 0.61                   | 2,779,121          | 1.12                          | 630,978                  | 1.07                             | 0.93                |
| Cercis species          | 526                | 0.60                   | 49,832             | 0.02                          | 19,497                   | 0.03                             | 0.22                |
| Fraxinus pennsylvanica  | 526                | 0.60                   | 1,361,122          | 0.55                          | 483,500                  | 0.82                             | 0.66                |
| Casuarina equisetifolia | 492                | 0.56                   | 1,663,786          | 0.67                          | 414,662                  | 0.70                             | 0.65                |
| Quercus douglasii       | 486                | 0.56                   | 1,359,424          | 0.55                          | 329,416                  | 0.56                             | 0.55                |
| Populus fremontii       | 449                | 0.51                   | 1,678,482          | 0.68                          | 411,874                  | 0.70                             | 0.63                |
| Juniperus species       | 444                | 0.51                   | 169,588            | 0.07                          | 36,007                   | 0.06                             | 0.21                |
| Quercus coccinea        | 427                | 0.49                   | 483,838            | 0.20                          | 155,427                  | 0.26                             | 0.32                |
| Malus species           | 424                | 0.49                   | 107,563            | 0.04                          | 39,818                   | 0.07                             | 0.20                |
| Eucalyptus globulus     | 373                | 0.43                   | 3,672,336          | 1.49                          | 678,647                  | 1.15                             | 1.02                |
| Sapium sebiferum        | 372                | 0.43                   | 573,078            | 0.23                          | 209,269                  | 0.35                             | 0.34                |
| Acer saccharinum        | 358                | 0.41                   | 1,441,562          | 0.58                          | 410,581                  | 0.70                             | 0.56                |
| Pyrus kawakamii         | 344                | 0.39                   | 330,115            | 0.13                          | 120,060                  | 0.20                             | 0.24                |
| Celtis australis        | 334                | 0.38                   | 479,277            | 0.19                          | 130,701                  | 0.22                             | 0.27                |
| Citrus species          | 324                | 0.37                   | 211,156            | 0.09                          | 70,323                   | 0.12                             | 0.19                |
| Acer palmatum           | 308                | 0.35                   | 146,717            | 0.06                          | 54,068                   | 0.09                             | 0.17                |

| Species                 | Number<br>of Trees | % of<br>Total<br>Trees | Leaf Area<br>(ft²) | % of<br>Total<br>Leaf<br>Area | Canopy<br>Cover<br>(ft²) | % of<br>Total<br>Canopy<br>Cover | Importance<br>Value |
|-------------------------|--------------------|------------------------|--------------------|-------------------------------|--------------------------|----------------------------------|---------------------|
| Quercus virginiana      | 307                | 0.35                   | 346,506            | 0.14                          | 113,239                  | 0.19                             | 0.23                |
| Gleditsia triacanthos   | 307                | 0.35                   | 955,870            | 0.39                          | 300,255                  | 0.51                             | 0.42                |
| Tilia americana         | 303                | 0.35                   | 784,471            | 0.32                          | 210,492                  | 0.36                             | 0.34                |
| Celtis reticulata       | 296                | 0.34                   | 195,523            | 0.08                          | 61,552                   | 0.10                             | 0.17                |
| Fraxinus species        | 294                | 0.34                   | 482,140            | 0.20                          | 76,555                   | 0.13                             | 0.22                |
| Pinus canariensis       | 287                | 0.33                   | 670,054            | 0.27                          | 162,316                  | 0.27                             | 0.29                |
| Quercus palustris       | 287                | 0.33                   | 251,873            | 0.10                          | 76,091                   | 0.13                             | 0.19                |
| Betula pendula          | 279                | 0.32                   | 302,313            | 0.12                          | 76,695                   | 0.13                             | 0.19                |
| Salix species           | 274                | 0.31                   | 174,868            | 0.07                          | 54,696                   | 0.09                             | 0.16                |
| Calocedrus decurrens    | 272                | 0.31                   | 892,319            | 0.36                          | 253,085                  | 0.43                             | 0.37                |
| Cercis canadensis       | 256                | 0.29                   | 30,965             | 0.01                          | 11,697                   | 0.02                             | 0.11                |
| Olea europaea           | 240                | 0.27                   | 254,764            | 0.10                          | 78,497                   | 0.13                             | 0.17                |
| Laurus nobilis          | 234                | 0.27                   | 270,388            | 0.11                          | 58,552                   | 0.10                             | 0.16                |
| Eucalyptus species      | 202                | 0.23                   | 1,534,228          | 0.62                          | 297,101                  | 0.50                             | 0.45                |
| Arbutus unedo           | 189                | 0.22                   | 140,603            | 0.06                          | 47,110                   | 0.08                             | 0.12                |
| Pinus eldarica          | 170                | 0.19                   | 64,175             | 0.03                          | 21,106                   | 0.04                             | 0.09                |
| Catalpa speciosa        | 166                | 0.19                   | 876,214            | 0.35                          | 227,079                  | 0.38                             | 0.31                |
| Ailanthus altissima     | 165                | 0.19                   | 167,663            | 0.07                          | 55,721                   | 0.09                             | 0.12                |
| Robinia pseudoacacia    | 160                | 0.18                   | 497,886            | 0.20                          | 153,368                  | 0.26                             | 0.21                |
| Pinus halepensis        | 158                | 0.18                   | 423,794            | 0.17                          | 115,199                  | 0.20                             | 0.18                |
| Carya illinoensis       | 155                | 0.18                   | 460,934            | 0.19                          | 125,087                  | 0.21                             | 0.19                |
| Ulmus pumila            | 153                | 0.18                   | 1,173,153          | 0.47                          | 195,059                  | 0.33                             | 0.33                |
| Alnus cordata           | 152                | 0.17                   | 265,513            | 0.11                          | 92,185                   | 0.16                             | 0.15                |
| Magnolia x soulangiana  | 152                | 0.17                   | 94,688             | 0.04                          | 27,712                   | 0.05                             | 0.09                |
| Platycladus orientalis  | 151                | 0.17                   | 55,393             | 0.02                          | 10,966                   | 0.02                             | 0.07                |
| Other species           | 149                | 0.17                   | 115,805            | 0.05                          | 20,788                   | 0.04                             | 0.08                |
| Crataegus laevigata     | 145                | 0.17                   | 39,717             | 0.02                          | 13,314                   | 0.02                             | 0.07                |
| Yucca faxoniana         | 144                | 0.16                   | 2,519              | 0.00                          | 1,344                    | 0.00                             | 0.06                |
| Alnus rhombifolia       | 143                | 0.16                   | 267,513            | 0.11                          | 93,757                   | 0.16                             | 0.14                |
| Sophora japonica        | 133                | 0.15                   | 161,820            | 0.07                          | 53,873                   | 0.09                             | 0.10                |
| Acacia species          | 129                | 0.15                   | 118,704            | 0.05                          | 34,611                   | 0.06                             | 0.08                |
| Albizia julibrissin     | 129                | 0.15                   | 149,932            | 0.06                          | 52,753                   | 0.09                             | 0.10                |
| Koelreuteria paniculata | 129                | 0.15                   | 65,782             | 0.03                          | 26,094                   | 0.04                             | 0.07                |
| Eriobotrya japonica     | 128                | 0.15                   | 63,494             | 0.03                          | 18,935                   | 0.03                             | 0.07                |
| Juglans nigra           | 110                | 0.13                   | 597,078            | 0.24                          | 150,807                  | 0.26                             | 0.21                |
| Crataegus lavallei      | 110                | 0.13                   | 8,944              | 0.00                          | 3,428                    | 0.01                             | 0.05                |
| Juglans regia           | 109                | 0.12                   | 250,429            | 0.10                          | 88,370                   | 0.15                             | 0.13                |

| Species                         | Number<br>of Trees | % of<br>Total<br>Trees | Leaf Area<br>(ft²) | % of<br>Total<br>Leaf<br>Area | Canopy<br>Cover<br>(ft²) | % of<br>Total<br>Canopy<br>Cover | Importance<br>Value |
|---------------------------------|--------------------|------------------------|--------------------|-------------------------------|--------------------------|----------------------------------|---------------------|
| Pinus radiata                   | 109                | 0.12                   | 300,265            | 0.12                          | 72,980                   | 0.12                             | 0.12                |
| Prunus dulcis                   | 107                | 0.12                   | 38,062             | 0.02                          | 13,037                   | 0.02                             | 0.05                |
| Prunus serrulata                | 96                 | 0.11                   | 33,637             | 0.01                          | 11,385                   | 0.02                             | 0.05                |
| Arecastrum romanzoffianum       | 96                 | 0.11                   | 5,030              | 0.00                          | 2,695                    | 0.00                             | 0.04                |
| Quercus phellos                 | 94                 | 0.11                   | 211,940            | 0.09                          | 49,603                   | 0.08                             | 0.09                |
| Fraxinus angustifolia 'Raywood' | 93                 | 0.11                   | 204,300            | 0.08                          | 55,021                   | 0.09                             | 0.09                |
| Umbellularia californica        | 93                 | 0.11                   | 143,695            | 0.06                          | 34,643                   | 0.06                             | 0.07                |
| Chionanthus retusus             | 85                 | 0.10                   | 7,358              | 0.00                          | 2,799                    | 0.00                             | 0.04                |
| Cupressocyparis x leylandii     | 85                 | 0.10                   | 60,037             | 0.02                          | 14,718                   | 0.02                             | 0.05                |
| Taxodium distichum              | 83                 | 0.10                   | 287,443            | 0.12                          | 74,742                   | 0.13                             | 0.11                |
| Cupressus arizonica             | 83                 | 0.10                   | 154,183            | 0.06                          | 25,381                   | 0.04                             | 0.07                |
| Fagus sylvatica                 | 82                 | 0.09                   | 169,854            | 0.07                          | 47,641                   | 0.08                             | 0.08                |
| Chitalpa tashkentensis          | 81                 | 0.09                   | 8,055              | 0.00                          | 3,473                    | 0.01                             | 0.03                |
| Juglans hindsii                 | 79                 | 0.09                   | 416,877            | 0.17                          | 106,955                  | 0.18                             | 0.15                |
| Acer platanoides                | 78                 | 0.09                   | 37,751             | 0.02                          | 11,880                   | 0.02                             | 0.04                |
| Pinus thunbergiana              | 76                 | 0.09                   | 65,607             | 0.03                          | 27,747                   | 0.05                             | 0.05                |
| Cornus species                  | 74                 | 0.08                   | 14,850             | 0.01                          | 3,379                    | 0.01                             | 0.03                |
| Acer tataricum ginnala          | 68                 | 0.08                   | 8,958              | 0.00                          | 1,978                    | 0.00                             | 0.03                |
| Ceratonia siliqua               | 67                 | 0.08                   | 381,044            | 0.15                          | 105,967                  | 0.18                             | 0.14                |
| Sequoiadendron giganteum        | 65                 | 0.07                   | 322,523            | 0.13                          | 98,961                   | 0.17                             | 0.12                |
| Picea pungens                   | 64                 | 0.07                   | 104,201            | 0.04                          | 24,724                   | 0.04                             | 0.05                |
| Betula species                  | 63                 | 0.07                   | 47,870             | 0.02                          | 8,935                    | 0.02                             | 0.04                |
| Robinia ambigua idahoensis      | 63                 | 0.07                   | 202,987            | 0.08                          | 55,018                   | 0.09                             | 0.08                |
| Cornus florida                  | 58                 | 0.07                   | 11,133             | 0.00                          | 4,210                    | 0.01                             | 0.03                |
| Quercus ilex                    | 57                 | 0.07                   | 42,164             | 0.02                          | 12,857                   | 0.02                             | 0.03                |
| Trachycarpus fortunei           | 56                 | 0.06                   | 8,226              | 0.00                          | 6,631                    | 0.01                             | 0.03                |
| Nerium oleander                 | 55                 | 0.06                   | 18,677             | 0.01                          | 5,047                    | 0.01                             | 0.03                |
| Acer negundo                    | 54                 | 0.06                   | 85,098             | 0.03                          | 30,230                   | 0.05                             | 0.05                |
| Thuja species                   | 53                 | 0.06                   | 3,644              | 0.00                          | 801.13                   | 0.00                             | 0.02                |
| Cedrus atlantica                | 50                 | 0.06                   | 176,481            | 0.07                          | 54,553                   | 0.09                             | 0.07                |
| Prunus caroliniana              | 48                 | 0.05                   | 46,309             | 0.02                          | 16,821                   | 0.03                             | 0.03                |
| Schinus molle                   | 48                 | 0.05                   | 135,691            | 0.05                          | 24,767                   | 0.04                             | 0.05                |
| Melia azedarach                 | 47                 | 0.05                   | 131,289            | 0.05                          | 45,096                   | 0.08                             | 0.06                |
| Populus nigra italica           | 46                 | 0.05                   | 84,015             | 0.03                          | 23,833                   | 0.04                             | 0.04                |
| Geijera parviflora              | 46                 | 0.05                   | 36,686             | 0.01                          | 12,086                   | 0.02                             | 0.03                |
| Quercus macrocarpa              | 45                 | 0.05                   | 77,330             | 0.03                          | 21,945                   | 0.04                             | 0.04                |
| Fraxinus velutina               | 44                 | 0.05                   | 149,799            | 0.06                          | 46,585                   | 0.08                             | 0.06                |

| Species                   | Number<br>of Trees | % of<br>Total<br>Trees | Leaf Area<br>(ft²) | % of<br>Total<br>Leaf<br>Area | Canopy<br>Cover<br>(ft²) | % of<br>Total<br>Canopy<br>Cover | Importance<br>Value |
|---------------------------|--------------------|------------------------|--------------------|-------------------------------|--------------------------|----------------------------------|---------------------|
| Cupressus macrocarpa      | 44                 | 0.05                   | 89,872             | 0.04                          | 23,057                   | 0.04                             | 0.04                |
| Rhus lancea               | 44                 | 0.05                   | 48,931             | 0.02                          | 18,550                   | 0.03                             | 0.03                |
| Unknown species           | 43                 | 0.05                   | 46,628             | 0.02                          | 8,108                    | 0.01                             | 0.03                |
| Salix babylonica          | 43                 | 0.05                   | 73,947             | 0.03                          | 25,901                   | 0.04                             | 0.04                |
| Jacaranda mimosifolia     | 42                 | 0.05                   | 64,826             | 0.03                          | 23,651                   | 0.04                             | 0.04                |
| Metasequoia glyptostroboi | 41                 | 0.05                   | 55,694             | 0.02                          | 14,515                   | 0.02                             | 0.03                |
| Musa species              | 40                 | 0.05                   | 4,627              | 0.00                          | 1,169                    | 0.00                             | 0.02                |
| Aesculus carnea           | 40                 | 0.05                   | 86,986             | 0.04                          | 29,528                   | 0.05                             | 0.04                |
| Quercus castaneafolia     | 39                 | 0.04                   | 87,841             | 0.04                          | 22,013                   | 0.04                             | 0.04                |
| Magnolia stellata         | 39                 | 0.04                   | 17,641             | 0.01                          | 6,413                    | 0.01                             | 0.02                |
| Pinus pinea               | 38                 | 0.04                   | 106,601            | 0.04                          | 27,127                   | 0.05                             | 0.04                |
| Callistemon viminalis     | 36                 | 0.04                   | 8,248              | 0.00                          | 1,679                    | 0.00                             | 0.02                |
| Aesculus pavia            | 34                 | 0.04                   | 7,677              | 0.00                          | 2,501                    | 0.00                             | 0.02                |
| Maytenus boaria           | 32                 | 0.04                   | 41,298             | 0.02                          | 15,123                   | 0.03                             | 0.03                |
| Taxus brevifolia          | 31                 | 0.04                   | 104,488            | 0.04                          | 25,836                   | 0.04                             | 0.04                |
| Ficus nitida              | 30                 | 0.03                   | 24,295             | 0.01                          | 4,226                    | 0.01                             | 0.02                |
| Lagerstroemia species     | 29                 | 0.03                   | 4,412              | 0.00                          | 1,025                    | 0.00                             | 0.01                |
| llex aquifolium           | 27                 | 0.03                   | 12,730             | 0.01                          | 3,803                    | 0.01                             | 0.01                |
| Chamaerops humilis        | 27                 | 0.03                   | 2,980              | 0.00                          | 1,534                    | 0.00                             | 0.01                |
| Populus alba              | 26                 | 0.03                   | 43,404             | 0.02                          | 10,290                   | 0.02                             | 0.02                |
| Fraxinus uhdei            | 25                 | 0.03                   | 76,805             | 0.03                          | 27,358                   | 0.05                             | 0.04                |
| Pseudotsuga menziesii     | 21                 | 0.02                   | 63,888             | 0.03                          | 16,074                   | 0.03                             | 0.03                |
| Carpinus caroliniana      | 19                 | 0.02                   | 21,831             | 0.01                          | 7,463                    | 0.01                             | 0.01                |
| Populus grandidentata     | 18                 | 0.02                   | 59,726             | 0.02                          | 8,793                    | 0.01                             | 0.02                |
| Photinia x fraseri        | 18                 | 0.02                   | 13,087             | 0.01                          | 3,821                    | 0.01                             | 0.01                |
| Pinus ponderosa           | 17                 | 0.02                   | 84,797             | 0.03                          | 25,317                   | 0.04                             | 0.03                |
| Pistacia atlantica        | 16                 | 0.02                   | 50,917             | 0.02                          | 13,770                   | 0.02                             | 0.02                |
| Aesculus californica      | 16                 | 0.02                   | 2,551              | 0.00                          | 252.38                   | 0.00                             | 0.01                |
| Carpinus betulus          | 16                 | 0.02                   | 15,737             | 0.01                          | 5,647                    | 0.01                             | 0.01                |
| Liquidambar formosana     | 16                 | 0.02                   | 30,721             | 0.01                          | 4,190                    | 0.01                             | 0.01                |
| Ficus rubiginosa          | 16                 | 0.02                   | 3,985              | 0.00                          | 1,662                    | 0.00                             | 0.01                |
| Quercus kelloggii         | 14                 | 0.02                   | 4,762              | 0.00                          | 1,215                    | 0.00                             | 0.01                |
| Prunus lyonii             | 14                 | 0.02                   | 5,404              | 0.00                          | 1,963                    | 0.00                             | 0.01                |
| Punica granatum           | 13                 | 0.01                   | 1,602              | 0.00                          | 709.97                   | 0.00                             | 0.01                |
| Picea abies               | 13                 | 0.01                   | 28,637             | 0.01                          | 6,469                    | 0.01                             | 0.01                |
| Fortunella species        | 12                 | 0.01                   | 4,239              | 0.00                          | 1,127                    | 0.00                             | 0.01                |
| Grevillea robusta         | 12                 | 0.01                   | 19,303             | 0.01                          | 5,282                    | 0.01                             | 0.01                |

| Species                 | Number<br>of Trees | % of<br>Total<br>Trees | Leaf Area<br>(ft²) | % of<br>Total<br>Leaf<br>Area | Canopy<br>Cover<br>(ft²) | % of<br>Total<br>Canopy<br>Cover | Importance<br>Value |
|-------------------------|--------------------|------------------------|--------------------|-------------------------------|--------------------------|----------------------------------|---------------------|
| Paulownia tomentosa     | 12                 | 0.01                   | 29,227             | 0.01                          | 10,151                   | 0.02                             | 0.01                |
| Eriobotrya deflexa      | 11                 | 0.01                   | 2,697              | 0.00                          | 569.93                   | 0.00                             | 0.00                |
| Podocarpus species      | 10                 | 0.01                   | 1,519              | 0.00                          | 375.23                   | 0.00                             | 0.00                |
| Brachychiton populneus  | 8                  | 0.01                   | 44,063             | 0.02                          | 7,277                    | 0.01                             | 0.01                |
| Laburnum anagyroides    | 8                  | 0.01                   | 4,645              | 0.00                          | 1,473                    | 0.00                             | 0.00                |
| Callistemon citrinus    | 8                  | 0.01                   | 6,054              | 0.00                          | 2,132                    | 0.00                             | 0.01                |
| Podocarpus gracilior    | 8                  | 0.01                   | 6,581              | 0.00                          | 2,710                    | 0.00                             | 0.01                |
| Diospyros kaki          | 7                  | 0.01                   | 2,552              | 0.00                          | 639.80                   | 0.00                             | 0.00                |
| Xylosma congestum       | 7                  | 0.01                   | 12,760             | 0.01                          | 5,219                    | 0.01                             | 0.01                |
| Fraxinus excelsior      | 7                  | 0.01                   | 12,098             | 0.00                          | 3,606                    | 0.01                             | 0.01                |
| Eucalyptus polyanthemos | 7                  | 0.01                   | 5,086              | 0.00                          | 1,640                    | 0.00                             | 0.00                |
| Prunus laurocerasus     | 7                  | 0.01                   | 3,354              | 0.00                          | 976.92                   | 0.00                             | 0.00                |
| Persea species          | 6                  | 0.01                   | 2,052              | 0.00                          | 585.87                   | 0.00                             | 0.00                |
| Feijoa sellowiana       | 6                  | 0.01                   | 1,062              | 0.00                          | 179.56                   | 0.00                             | 0.00                |
| Vitex negundo           | 6                  | 0.01                   | 1,169              | 0.00                          | 386.06                   | 0.00                             | 0.00                |
| Dodonaea viscosa        | 6                  | 0.01                   | 1,062              | 0.00                          | 179.56                   | 0.00                             | 0.00                |
| Koelreuteria bipinnata  | 4                  | 0.00                   | 4,135              | 0.00                          | 1,458                    | 0.00                             | 0.00                |
| Pterocarya stenoptera   | 4                  | 0.00                   | 22,705             | 0.01                          | 6,190                    | 0.01                             | 0.01                |
| Eucalyptus sideroxylon  | 3                  | 0.00                   | 14,983             | 0.01                          | 3,663                    | 0.01                             | 0.01                |
| Acer x freemanii        | 3                  | 0.00                   | 548.36             | 0.00                          | 105.99                   | 0.00                             | 0.00                |
| Eucalyptus cinerea      | 2                  | 0.00                   | 17,439             | 0.01                          | 3,075                    | 0.01                             | 0.00                |
| Ligustrum japonica      | 2                  | 0.00                   | 354.03             | 0.00                          | 59.85                    | 0.00                             | 0.00                |
| Araucaria species       | 2                  | 0.00                   | 2,627              | 0.00                          | 610.30                   | 0.00                             | 0.00                |
| Gymnocadus dioicus      | 2                  | 0.00                   | 404.29             | 0.00                          | 15.64                    | 0.00                             | 0.00                |
| Podocarpus macrophyllus | 1                  | 0.00                   | 1,167              | 0.00                          | 436.24                   | 0.00                             | 0.00                |
| Aesculus californica    | 1                  | 0.00                   | 65.61              | 0.00                          | 14.17                    | 0.00                             | 0.00                |
| Eucalyptus nicholii     | 1                  | 0.00                   | 4,126              | 0.00                          | 1,205                    | 0.00                             | 0.00                |
| Parrotia persica        | 1                  | 0.00                   | 1,175              | 0.00                          | 441.49                   | 0.00                             | 0.00                |
| Total                   | 87,324             | 100%                   | 247,213,795        | 100%                          | 59,038,719               | 100%                             | 100.00              |